## **CDS INFOLINE**

### January 2021

Operational Highlights of Central Depository Systems (Pvt) Ltd of Sri Lanka (CDS)

(A fully owned subsidiary of Colombo Stock Exchange)

Phone: +94 11 2 356 456 Fax: +94 11 2 440 396 Email: cds@cse.lk Website: www.cds.lk



# January 2021

### AT A GLANCE





### Value of Securities (LKR)

Local Individual - 693,422,217,044.73 Local Institutional - 2,274,395,883,052.22 Foreign Individual - 57,193,746,907.92 Foreign Institutional - 721,350,839,323.81

#### Volume of Securities

Local Individual - 20,605,957,420 Local Institutional - 66,893,104,247 Foreign Individual - 2,628,380,027 Foreign Institutional - 23,532,207,986





### Main Operational Stats

Total Number of Deposits - 5,871 De-Mat Accounts Opened - 2,972 Transfer of Shares - 1,909 Total e-Service Subscriptions - 4,432

### Total De-Mat Accounts (Excluding Multiple)

Local Individual - 628,376 Local Institutional - 10,816 Foreign Individual - 4,843 Foreign Institutional - 5,689



WWW.CDS.LK



#### **Operational Highlights**

Major Operations	Jan-21	Dec-20	Nov-20	Oct-20	Sep-20	Aug-20	Jan-20
New Accounts (No.)	2,972	1,950	2,211	2,380	1,819	1,222	980
Deposits (No.)	*5,871	21,653	13,774	318	9,443	3,850	453
Withdrawals (No.)	0	0	0	1	1	0	0
Transfers (No.)	1,909	1,694	918	1,345	2,113	1,166	3,045
Trades (No.) - Equity	962,957	507,432	484,627	549,189	432,743	257,526	97,094
Trades (No.)-Closed End Funds	0	0	37	63	79	58	46
Market Days (No.)	18	21	21	20	21	20	20
Listed Companies (No.)	283	283	285	285	285	286	289
Participants (No.)	45	45	45	45	45	45	44

<sup>\*</sup>Deposits in January 2021 include 5,693 direct deposits made due to Subdivisions, Right Issues, Initial public Offers and Capitalization of Reserves.

e-Services Enrollment	As at 31 <sup>st</sup> Jan 2021	Jan 2021	As at 31 <sup>st</sup> Dec 2020
SMS	20,491	1,937	18,554
e-Statements	51,301	2,495	48,806

Comparative analysis on monthly basis as a percentage Dec Nov Oct Sep 21 20 20 20 20 New Accounts (No.) -11.80 -7.10 30.84 52.41 48.85 Deposits (No.) -72.89 57.20 4,224.84 -96.63 145.27 Trades (No.) - Equity 89.77 4.71 -11.76 26.91 68.04

Annual Comparison	CUMALATIVE		
	JAN		
	2021	2020	
New Accounts (No.)	2,972	980	
Deposits (No.)	5,871	453	
Withdrawals (No.)	0	0	
Transfers (No.)	1,909	3,045	
Trades (No.) - Equity	962,957	97,094	
Trades (No.)-Closed End Funds	0	46	



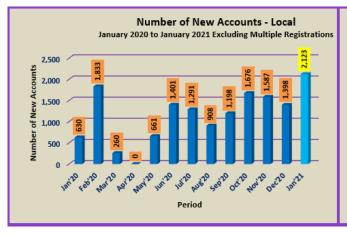


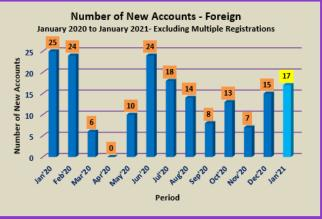
#### **Number of CDS Accounts by Investor Category**

	Jan-21	Dec-20	Nov-20	Oct-20	Sep-20	Aug-20	Jan-20
Local Individuals (No.)	628,376	626,343	625,026	623,470	621,854	620,689	614,504
Foreign Individuals (No.)	4,843	4,833	4,825	4,824	4,819	4,814	4,774
Local Companies (No.)	10,816	10,726	10,645	10,614	10,554	10,521	10,352
Foreign Companies (No.)	5,689	5,682	5,675	5,669	5,661	5,658	5,602
Total Excluding Multiple Registrations	649,724	647,584	646,171	644,577	642,888	641,682	635,232
Total De-Mat Accounts Including Multiple Registrations	855,621	852,649	850,699	848,488	846,108	844,288	836,037

De-Mat Account Categories as a Percentage against Total Registrations Excluding Multiple Registrations (%)

					• '		
	Jan-21	Dec-20	Nov-20	Oct-20	Sep-20	Aug-20	Jan-20
Local Individuals (No.)	96.71	96.72	96.73	96.73	96.73	96.73	96.74
, ,							
Foreign Individuals (No.)	0.75	0.75	0.75	0.75	0.75	0.75	0.75
Local Companies (No.)	1.66	1.66	1.65	1.65	1.64	1.64	1.63
Foreign Companies (No.)	0.88	0.88	0.88	0.88	0.88	0.88	0.88
Total Excluding Multiple Registrations	100.00	100.00	100.00	100.00	100.00	100.00	100.00







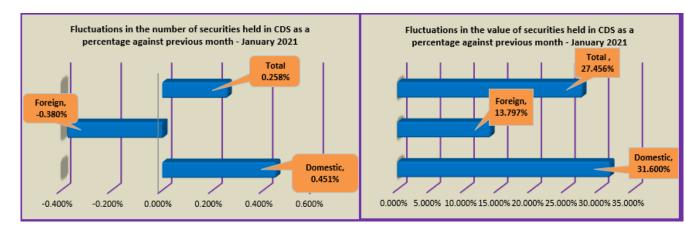
#### Value & Quantity of the Securities held in the CDS

Securities Held in Custody (Nos.)	Jan-21	Dec-20	Nov-20	Oct-20	Jan-20
Domestic	87,499,061,667	87,106,443,435	86,402,729,527	88,110,074,120	72,337,332,086
Foreign	26,160,588,013	26,260,459,921	26,287,807,889	26,228,095,519	26,869,956,623
Total	113,659,649,680	113,366,903,356	112,690,537,416	114,338,169,639	99,207,288,709

Comparative Analysis on Fluctuations (Change)	Jan-21	Dec-20	Nov-20
Domestic	0.451%	0.814%	-1.938%
Foreign	-0.380%	-0.104%	0.228%
Total	0.258%	0.600%	-1.441%

Securities Held in Custody (Rs.)	Jan-21	Dec-20	Nov-20	Oct-20	Jan-20
Domestic	2,967,818,100,097	2,255,181,828,920	2,087,796,281,377	2,131,216,210,722	2,176,192,530,527
Foreign	778,544,586,232	684,153,136,192	638,279,671,380	583,859,541,010	669,534,411,081
Total	3,746,362,686,329	2,939,334,965,111	2,726,075,952,757	2,715,075,751,731	2,845,726,941,608

Comparative Analysis on Fluctuations (Change)	Jan-21	Dec-20	Nov-20
Domestic	31.600%	8.017%	-2.037%
Foreign	13.797%	7.187%	9.321%
Total	27.456%	7.823%	0.405%

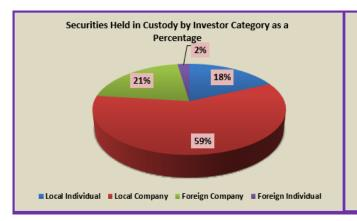


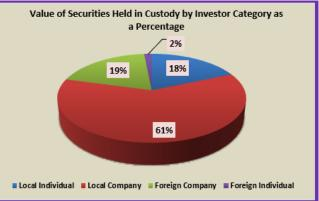


### Value & Quantity of the Securities held in the CDS by Investor Category January 2021

Investor Category	Equity Holding	Corporate Debt Holding	Total Holding	
Local Individual	20,348,219,398	257,738,022	20,605,957,420	
Local Company	64,742,169,754	2,150,934,493	66,893,104,247	
Foreign Company	23,529,305,386	2,902,600	23,532,207,986	
Foreign Individual	2,625,149,414	3,230,613	2,628,380,027	
Total	111,244,843,952	2,414,805,728	113,659,649,680	

Investor Category	Equity Value	Corporate Debt Value	Total Value	
Local Individual	667,542,624,259.40	25,879,592,785.33	693,422,217,044.73	
Local Company	2,058,652,552,463.20	215,743,330,589.02	2,274,395,883,052.22	
Foreign Company	721,060,334,108.65	290,505,215.16	721,350,839,323.81	
Foreign Individual	56,866,668,553.90	327,078,354.02	57,193,746,907.92	
Total	3,504,122,179,385.15	242,240,506,943.53	3,746,362,686,328.68	





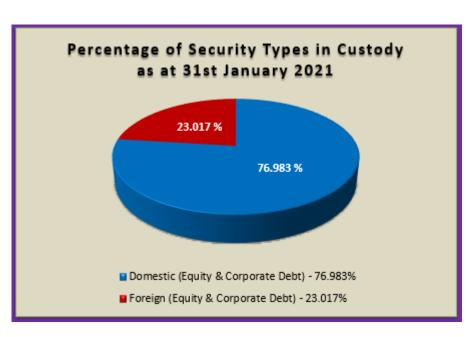


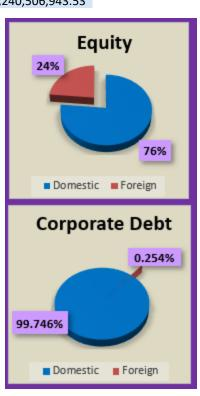
#### Holdings in CDS as at 31st January 2021

Н	oldings	Equity	Corporate Debt	Total
Dome	estic	85,090,389,152	2,408,672,515	87,499,061,667
Foreig	gn	26,154,454,800	6,133,213	26,160,588,013

Market Value	Equity	Corporate Debt	Total
Domestic	2,726,195,176,722.60	241,622,923,374.35	2,967,818,100,096.95
Foreign	777,927,002,662.55	617,583,569.18	778,544,586,231.73

	Quantity	Market Value (LKR)
Equity	111,244,843,952	3,504,122,179,385.15
Debentures	2,414,805,728	242,240,506,943.53





#### **De-Mat Percentages of Securities**

DE-MAT PERCENTAGE FOR EQUITY
DE-MAT PERCENTAGE FOR CORPORATE DEBT

97.3% 100%



Corporate Actions and New Listings Completed in January 2021				
Rights Issues	Eden Hotel Lanka PLC	EDEN.N0000		
Sub-Divisions	CIC Holdings PLC	CIC.X0000		