CDS INFOLINE

April 2021

Operational Highlights of Central Depository Systems (Pvt) Ltd of Sri Lanka (CDS)

(A fully owned subsidiary of Colombo Stock Exchange)

Phone: +94 11 2 356 456 Fax: +94 11 2 440 396 Email: cds@cse.lk Website: www.cds.lk



April 2021

AT A GLANCE



Value of Securities (LKR) as at 30th Apr

Local Individual - 565,207,268,915.08 Local Institutional - 1,947,617,381,381.78 Foreign Individual - 47,170,208,834.97 Foreign Institutional - 620,452,765,582.08

Volume of Securities as at 30th Apr

Local Individual - 23,043,447,075 Local Institutional - 72,424,745,248 Foreign Individual - 2,652,071,095 Foreign Institutional - 23,684,417,904



Central Depository Systems (Pvt) Limited

Convenient | Dedicated | Secure



Main Operational Stats for April

Total Number of Deposits - 70,145 De-Mat Accounts Opened - 1,592 Transfer of Shares - 2,735 Total e-Service Subscriptions - 2,425

Total De-Mat Accounts
(Excluding Multiple) as at 30th Apr

Local Individual - 634,363 Local Institutional - 11,153 Foreign Individual - 4,865

Foreign Institutional - 5,708



WWW.CDS.LK



Operational Highlights

Major Operations	Apr-21	Mar-21	Feb-21	Jan-21	Dec-20	Nov-20	Apr-20
New Accounts (No.)	1,592	2,788	4,176	2,972	1,950	2,211	0
Deposits (No.)	* 70,145	88,409	42,644	5,871	21,653	13,774	0
Withdrawals (No.)	1	0	1	0	0	0	0
Transfers (No.)	2,735	3,205	3,036	1,909	1,694	918	0
Trades (No.) - Equity	396,672	331,453	575,089	962,957	507,432	484,627	0
Trades (No.)-Closed End Funds	0	0	0	0	0	37	0
Market Days (No.)	18	22	18	18	21	21	0
Listed Companies (No.)	283	282	283	283	283	285	285
Participants (No.)	45	45	45	45	45	45	45

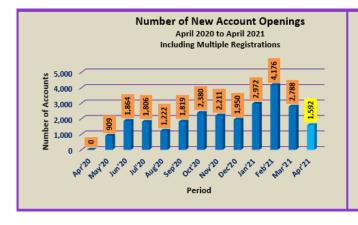
^{*}Deposits in April 2021 include 69,796 direct deposits made due to Subdivisions, Right Issues, Initial public Offers and Capitalization of Reserves.

e-Services Enrollment	As at 30 th Apr 2021	Apr 2021	As at 31 st Mar 2021
SMS	26,152	1,028	25,124
e-Statements	58,670	1,397	57,273

Comparative analysis on monthly basis as a percentage

	Apr 21	Mar 21	Feb 21	Jan 21	Dec 20
New Accounts (No.)	-42.90	-33.24	40.51	52.41	-11.80
Deposits (No.)	-20.66	107.32	626.35	-72.89	57.20
Trades (No.) - Equity	19.68	-42.36	-40.28	89.77	4.71

Annual Comparison	CUMALATIVE		
	JAN - APR		
	2021	2020	
New Accounts (No.)	11,528	3,430	
Deposits (No.)	207,069	8,568	
Withdrawals (No.)	2	0	
Transfers (No.)	10,885	5,308	
Trades (No.) - Equity	2,266,171	254,029	
Trades (No.)-Closed End Funds	0	73	







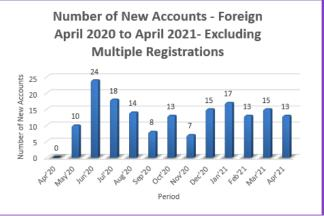
Number of CDS Accounts by Investor Category

	Apr-21	Mar-21	Feb-21	Jan-21	Dec-20	Nov-20	Apr-20
Local Individuals (No.)	634,363	633,255	631,339	628,376	626,343	625,026	616,544
Foreign Individuals (No.)	4,865	4,855	4,848	4,843	4,833	4,825	4,794
Local Companies (No.)	11,153	11,077	10,917	10,816	10,726	10,645	10,405
Foreign Companies (No.)	5,708	5,705	5,697	5,689	5,682	5,675	5,612
Total Excluding Multiple Registrations	656,089	654,892	652,801	649,724	647,584	646,171	637,355
Total De-Mat Accounts Including Multiple Registrations	864,177	862,585	859,797	855,621	852,649	850,699	838,487

De-Mat Account Categories as a Percentage against Total Registrations Excluding Multiple Registrations (%)

	Apr-21	Mar-21	Feb-21	Jan-21	Dec-20	Nov-20	Apr-20
Local Individuals (No.)	96.69	96.70	96.71	96.71	96.72	96.73	96.73
Local marviduals (No.)	50.05	30.70	30.71	30.71	30.72	50.75	30.73
Foreign Individuals (No.)	0.74	0.74	0.74	0.75	0.75	0.75	0.75
Local Companies (No.)	1.70	1.69	1.67	1.66	1.66	1.65	1.63
Foreign Companies (No.)	0.87	0.87	0.87	0.88	0.88	0.88	0.88
Total							
Excluding Multiple Registrations	100.00	100.00	100.00	100.00	100.00	100.00	100.00








Value & Quantity of the Securities held in the CDS

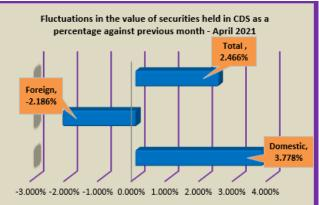
Securities Held in Custody (Nos.)	Apr-21	Mar-21	Feb-21	Jan-21	Apr-20
Domestic	95,468,192,323	93,039,013,397	89,662,628,464	87,499,061,667	72,657,575,855
Foreign	26,336,488,999	26,305,248,768	26,192,590,454	26,160,588,013	26,820,602,732
Total	121,804,681,322	119,344,262,165	115,855,218,918	113,659,649,680	99,478,178,587

Comparative Analysis on Fluctuations (Change)	Apr-21	Mar-21	Feb-21
Domestic	2.611%	3.766%	2.473%
Foreign	0.119%	0.430%	0.122%
Total	2.062%	3.012%	1.932%

Securities Held in Custody (Rs.)	Apr-21	Mar-21	Feb-21	Jan-21	Apr-20
Domestic	2,512,824,650,297	2,421,355,397,889	2,544,011,949,164	2,967,818,100,097	1,706,925,211,511
Foreign	667,622,974,417	682,540,189,416	704,795,462,318	778,544,586,232	489,674,255,111
Total	3,180,447,624,714	3,103,895,587,305	3,248,807,411,483	3,746,362,686,329	2,196,599,466,623

Comparative Analysis on Fluctuations (Change)	Apr-21	Mar-21	Feb-21
Domestic	3.778%	-4.821%	-14.280%
Foreign	-2.186%	-3.158%	-9.473%
Total	2.466%	-4.460%	-13.281%



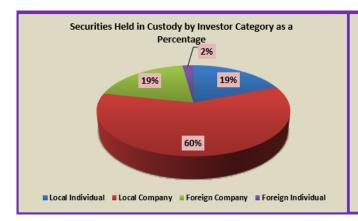




Value & Quantity of the Securities held in the CDS by Investor Category April 2021

Investor Category	Equity Holding	Corporate Debt Holding	Total Holding	
Local Individual	22,785,666,078	257,780,997	23,043,447,075	
Local Company	70,141,077,525	2,283,667,723	72,424,745,248	
Foreign Company	23,682,167,904	2,250,000	23,684,417,904	
Foreign Individual	2,650,535,032	1,536,063	2,652,071,095	
Total	119,259,446,539	2,545,234,783	121,804,681,322	

Investor Category	Equity Value	Corporate Debt Value	Total Value	
Local Individual	539,337,189,676.46	25,870,079,238.62	565,207,268,915.08	
Local Company	1,718,234,937,711.24	229,382,443,670.54	1,947,617,381,381.78	
Foreign Company	620,227,844,332.08	224,921,250.00	620,452,765,582.08	
Foreign Individual	47,013,257,124.70	156,951,710.27	47,170,208,834.97	
Total	2,924,813,228,844.48	255,634,395,869.43	3,180,447,624,713.91	





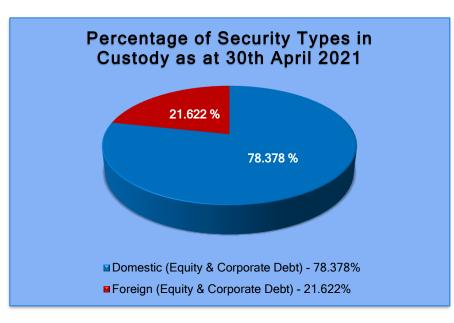


Holdings in CDS as at 30th April 2021

Holdings	Equity	Corporate Debt	Total
Domestic	92,926,743,603	2,541,448,720	95,468,192,323
Foreign	26,332,702,936	3,786,063	26,336,488,999

Market Value	Equity	Corporate Debt	Total
Domestic	2,257,572,127,387.70	255,252,522,909.16	2,512,824,650,296.86
Domestic	2,237,372,127,3371.70	233,232,322,303.10	2,312,02 1,030,230.00
Foreign	667,241,101,456.78	381,872,960.27	667,622,974,417.05

	Quantity	Market Value (LKR)
Equity	119,259,446,539	2,924,813,228,844.48
Debentures	2,545,234,783	255,634,395,869.43





De-Mat Percentages of Securities

DE-MAT PERCENTAGE FOR EQUITY
DE-MAT PERCENTAGE FOR CORPORATE DEBT

97.3% 100%



Corporate Actions and New Listings Completed in April 2021				
Debt IPO	Seylan Bank PLC	SEYB.D0508 SEYB.D0509		
Equity IPO	Windforce Limited	WIND.N0000		
Sub-Divisions	Royal Ceramics Lanka PLC	RCL.N0000		
	Hatton National Bank PLC	HNB.N0000 HNB.X0000		
Scrip Dividends	Seylan Bank PLC	SEYB.N0000 SEYB.X0000		
	Serendib Land PLC	SLND.N0000		