CDS INFOLINE

March 2021

Operational Highlights of Central Depository Systems (Pvt) Ltd of Sri Lanka (CDS)

(A fully owned subsidiary of Colombo Stock Exchange)

Phone: +94 11 2 356 456 Fax: +94 11 2 440 396 Email: cds@cse.lk Website: www.cds.lk





March 2021

AT A GLANCE



Value of Securities (LKR) as at 31st Mar

Local Individual - 541,510,972,669.34 Local Institutional - 1,879,844,425,219.92 Foreign Individual - 47,112,399,667.03 Foreign Institutional - 635,427,789,749.04

Volume of Securities as at 31st Mar

Local Individual - 22,965,244,051 Local Institutional - 70,073,769,346 Foreign Individual - 2,636,869,777 Foreign Institutional - 23,668,378,991





Main Operational Stats for March

Total Number of Deposits - 88,409 De-Mat Accounts Opened - 2,788 Transfer of Shares - 3,205 Total e-Service Subscriptions - 4,197

Total De-Mat Accounts (Excluding Multiple) as at 31st Mar

Local Individual - 633,255 Local Institutional - 11,077 Foreign Individual - 4,855 Foreign Institutional - 5,705





Operational Highlights

Major Operations	Mar-21	Feb-21	Jan-21	Dec-20	Nov-20	Oct-20	Mar-20
New Accounts (No.)	2,788	4,176	2,972	1,950	2,211	2,380	372
Deposits (No.)	*88,409	42,644	5,871	21,653	13,774	318	7,608
Withdrawals (No.)	0	1	0	0	0	1	0
Transfers (No.)	3,205	3,036	1,909	1,694	918	1,345	648
Trades (No.) - Equity	331,453	575,089	962,957	507,432	484,627	549,189	76,943
Trades (No.)-Closed End Funds	0	0	0	0	37	63	3
Market Days (No.)	22	18	18	21	21	20	10
Listed Companies (No.)	282	283	283	283	285	285	289
Participants (No.)	45	45	45	45	45	45	44

^{*}Deposits in March 2021 include 87,787 direct deposits made due to Subdivisions, Right Issues, Initial public Offers and Capitalization of Reserves.

e-Services Enrollment	As at 31 st Mar 2021	Mar 2021	As at 28 th Feb 2021
SMS	25,124	1,765	23,359
e-Statements	57,273	2,432	54,841

Comparative analysis on monthly basis as a percentage

	Mar 21	Feb 21	Jan 21	Dec 20	Nov 20
New Accounts (No.)	-33.24	40.51	52.41	-11.80	-7.10
Deposits (No.)	107.32	626.35	-72.89	57.20	4,224.84
Trades (No.) - Equity	-42.36	-40.28	89.77	4.71	-11.76

Annual Comparison	nnual Comparison CUMALATIVE		
	JAN - MAR		
	2021	2020	
New Accounts (No.)	9,936	3,430	
Deposits (No.)	136,924	8,568	
Withdrawals (No.)	1	0	
Transfers (No.)	8,150	5,308	
Trades (No.) - Equity	1,869,499	254,029	
Trades (No.)-Closed End Funds	0	73	







Number of CDS Accounts by Investor Category

	Mar-21	Feb-21	Jan-21	Dec-20	Nov-20	Oct-20	Mar-20
Local Individuals (No.)	633,255	631,339	628,376	626,343	625,026	623,470	616,544
Foreign Individuals (No.)	4,855	4,848	4,843	4,833	4,825	4,824	4,794
Local Companies (No.)	11,077	10,917	10,816	10,726	10,645	10,614	10,405
Foreign Companies (No.)	5,705	5,697	5,689	5,682	5,675	5,669	5,612
Total Excluding Multiple Registrations	654,892	652,801	649,724	647,584	646,171	644,577	637,355
Total De-Mat Accounts Including Multiple Registrations	862,585	859,797	855,621	852,649	850,699	848,488	838,487

De-Mat Account Categories as a Percentage against Total Registrations Excluding Multiple Registrations (%)

					<u> </u>		, ,
	Mar-21	Feb-21	Jan-21	Dec-20	Nov-20	Oct-20	Mar-20
Local Individuals (No.)	96.70	96.71	96.71	96.72	96.73	96.73	96.73
Foreign Individuals (No.)	0.74	0.74	0.75	0.75	0.75	0.75	0.75
Local Companies (No.)	1.69	1.67	1.66	1.66	1.65	1.65	1.63
Foreign Companies (No.)	0.87	0.87	0.88	0.88	0.88	0.88	0.88
Total Excluding Multiple Registrations	100.00	100.00	100.00	100.00	100.00	100.00	100.00







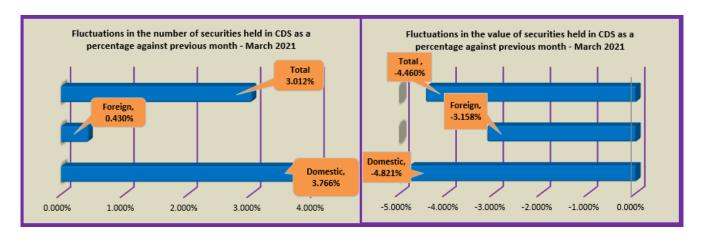
Value & Quantity of the Securities held in the CDS

Securities Held in Custody (Nos.)	Mar-21	Feb-21	Jan-21	Dec-20	Mar-20
Domestic	93,039,013,397	89,662,628,464	87,499,061,667	87,106,443,435	72,657,575,855
Foreign	26,305,248,768	26,192,590,454	26,160,588,013	26,260,459,921	26,820,602,732
Total	119,344,262,165	115,855,218,918	113,659,649,680	113,366,903,356	99,478,178,587

Comparative Analysis on Fluctuations (Change)	Mar-21	Feb-21	Jan-21
Domestic	3.766%	2.473%	0.451%
Foreign	0.430%	0.122%	-0.380%
Total	3.012%	1.932%	0.258%

Securities Held in Custody (Rs.)	Mar-21	Feb-21	Jan-21	Dec-20	Mar-20
Domestic	2,421,355,397,889	2,544,011,949,164	2,967,818,100,097	2,255,181,828,920	1,706,925,211,511
Foreign	682,540,189,416	704,795,462,318	778,544,586,232	684,153,136,192	489,674,255,111
Total	3,103,895,587,305	3,248,807,411,483	3,746,362,686,329	2,939,334,965,111	2,196,599,466,622

Comparative Analysis on Fluctuations (Change)	Mar-21	Feb-21	Jan-21
Domestic	-4.821%	-14.280%	31.600%
Foreign	-3.158%	-9.473%	13.797%
Total	-4.460%	-13.281%	27.456%

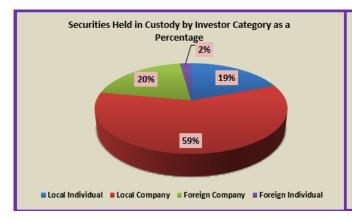




Value & Quantity of the Securities held in the CDS by Investor Category March 2021

Investor Category	Equity Holding	Corporate Debt Holding	Total Holding
Local Individual	22 720 007 254	224 246 707	22.005.244.054
Local Individual	22,730,897,254	234,346,797	22,965,244,051
Local Company	67,893,032,778	2,180,736,568	70,073,769,346
Foreign Company	23,666,128,991	2,250,000	23,668,378,991
Foreign Individual	2,635,333,714	1,536,063	2,636,869,777
Total	116,925,392,737	2,418,869,428	119,344,262,165

Investor Category	Equity Value	Corporate Debt Value	Total Value	
Local Individual	517,981,974,597.84	23,528,998,071.50	541,510,972,669.34	
Local Company	1,661,101,335,622.00	218,743,089,597.92	1,879,844,425,219.92	
Foreign Company	635,202,868,499.04	224,921,250.00	635,427,789,749.04	
Foreign Individual	46,955,382,421.10	157,017,245.93	47,112,399,667.03	
Total	2,861,241,561,139.98	242,654,026,165.35	3,103,895,587,305.33	





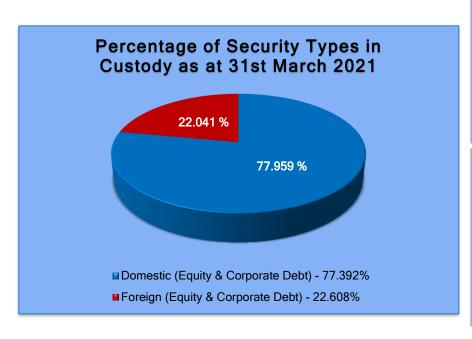


Holdings in CDS as at 31st March 2021

Holdings	Equity	Corporate Debt	Total
Domestic	90,623,930,032	2,415,083,365	93,039,013,397
Foreign	26,301,462,705	3,786,063	26,305,248,768

Market Value	Equity	Corporate Debt	Total
Domestic	2,179,083,310,219.84	242,272,087,669.42	2,421,355,397,889.26
		_ :=;=;=;=;=;=:::=	
Foreign	682,158,250,920.14	381,938,495.93	682,540,189,416.07

	Quantity	Market Value (LKR)
Equity	116,925,392,737	2,861,241,561,139.98
Debentures	2,418,869,428	242,654,026,165.35





De-Mat Percentages of Securities

DE-MAT PERCENTAGE FOR EQUITY
DE-MAT PERCENTAGE FOR CORPORATE DEBT

97.3% 100%



Corporate Actions and New Listings Completed in March 2021				
	LOLC Holdings PLC	LOLC.D0504		
Debt IPO		LOLC.D0505		
		LOLC.D0506		
	Commercial Credit and Finance PLC	COCR.D0507		
	ACL Cables PLC	ACL.N0000		
	Alumex PLC	ALUM.N0000		
	The Kingsbury PLC	SERV.N0000		
	Regnis (Lanka) PLC	REG.N0000		
	Singer Industries (Ceylon) PLC	SINI.N0000		
	Singer (Sri Lanka) PLC	SINS.N0000		
Sub-Divisions	Unisyst Engineering PLC	ALUF.N0000		
	LB Finance PLC	LFIN.N0000		
	Sampath Bank PLC	SAMP.N0000		
	Sunshine Holdings PLC	SUN.N0000		
	Lanka Walltiles PLC	LWL.N0000		
	Swisstek (Ceylon) PLC	PARQ.N0000		
	Lanka Tiles PLC	TILE.N0000		
	DFCC Bank PLC	DFCC.N0000		
Scrip Dividends	People's Merchant Finance PLC	PMB.N0000		
	Commercial Bank of Ceylon PLC	COMB.N0000		
		COMB.X0000		