CDS INFOLINE

May 2021

Operational Highlights of Central Depository Systems (Pvt) Ltd of Sri Lanka (CDS)

(A fully owned subsidiary of Colombo Stock Exchange)

Phone: +94 11 2 356 456 Fax: +94 11 2 440 396 Email: cds@cse.lk Website: www.cds.lk



May 2021

AT A GLANCE



Value of Securities (LKR) as at 31st May

Local Individual - 583,395,553,070.65 Local Institutional - 2,035,869,223,369.17 Foreign Individual - 47,851,655,019.32 Foreign Institutional - 631,015,186,295.43

Volume of Securities as at 31st May

Local Individual -28,223,350,620 Local Institutional -75,945,751,916 Foreign Individual -2,793,902,306 Foreign Institutional -24,184,929,141



Central Depository Systems (Pvt) Limited

Convenient | Dedicated | Secure



Main Operational Stats for May 2021

Total Number of Deposits - 17,288 De-Mat Accounts Opened - 2,134 Transfer of Shares - 1,426 Total e-Service Subscriptions - 3,382

Total De-Mat Accounts
(Excluding Multiple)as at 31st May

Local Individual - 635,985 Local Institutional - 11,207 Foreign Individual - 4,869 Foreign Institutional - 5,713



WWW.CDS.LK



Operational Highlights

Major Operations	May-21	Apr-21	Mar-21	Feb-21	Jan-21	Dec-20	May-20
New Accounts (No.)	2,134	1,592	2,788	4,176	2,972	1,950	909
Deposits (No.)	*17,228	70,145	88,409	42,644	5,871	21,653	2,159
Withdrawals (No.)	1	1	0	1	0	0	0
Transfers (No.)	1,426	2,735	3,205	3,036	1,909	1,694	341
Trades (No.) - Equity	333,058	396,672	331,453	575,089	962,957	507,432	138,473
Trades (No.)-Closed End Funds	0	0	0	0	0	0	15
Market Days (No.)	18	18	22	18	18	21	14
Listed Companies (No.)	284	283	282	283	283	283	289
Participants (No.)	45	45	45	45	45	45	44

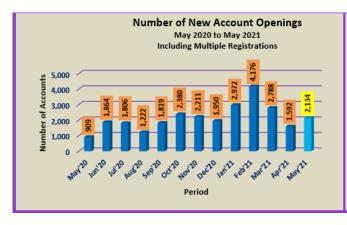
^{*}Deposits in May 2021 include 17,054 direct deposits made due to Subdivisions, Right Issues, Initial public Offers and Capitalization of Reserves.

e-Services Enrollment	As at 31 st May 2021	May 2021	As at 30 th Apr 2021
SMS	27,706	1,554	26,152
e-Statements	60,498	1,828	58,670

Comparative analysis on monthly basis as a percentage

	May 21	Apr 21	Mar 21	Feb 21	Jan 21
New Accounts (No.)	34.05	-42.90	-33.24	40.51	52.41
Deposits (No.)	-75.44	-20.66	107.32	626.35	-72.89
Trades (No.) - Equity	-16.04	19.68	-42.36	-40.28	89.77

Annual Comparison	CUMALATIVE		
	JAN - MAY		
	2021	2020	
New Accounts (No.)	13,662	4,339	
Deposits (No.)	224,297	10,727	
Withdrawals (No.)	3	0	
Transfers (No.)	12,311	5,649	
Trades (No.) - Equity	2,599,229	392,502	
Trades (No.)-Closed End Funds	0	88	







Number of CDS Accounts by Investor Category

	May-21	Apr-21	Mar-21	Feb-21	Jan-21	Dec-20	May-20
Local Individuals (No.)	635,985	634,363	633,255	631,339	628,376	626,343	617,187
Foreign Individuals (No.)	4,869	4,865	4,855	4,848	4,843	4,833	4,798
Local Companies (No.)	11,207	11,153	11,077	10,917	10,816	10,726	10,423
Foreign Companies (No.)	5,713	5,708	5,705	5,697	5,689	5,682	5,618
Total Excluding Multiple Registrations	657,774	656,089	654,892	652,801	649,724	647,584	638,026
Total De-Mat Accounts Including Multiple Registrations	866,311	864,177	862,585	859,797	855,621	852,649	839,396

De-Mat Account Categories as a Percentage against Total Registrations Excluding Multiple Registrations (%)

					• .		
	May-21	Apr-21	Mar-21	Feb-21	Jan-21	Dec-20	May-20
Local Individuals (No.)	96.69	96.69	96.70	96.71	96.71	96.72	96.73
Foreign Individuals (No.)	0.74	0.74	0.74	0.74	0.75	0.75	0.75
Local Companies (No.)	1.70	1.70	1.69	1.67	1.66	1.66	1.63
Foreign Companies (No.)	0.87	0.87	0.87	0.87	0.88	0.88	0.88
Total Excluding Multiple Registrations	100.00	100.00	100.00	100.00	100.00	100.00	100.00







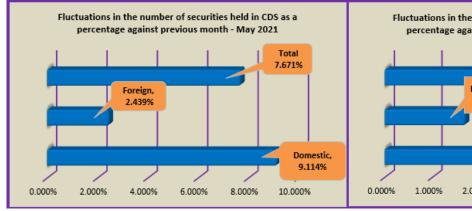
Value & Quantity of the Securities held in the CDS

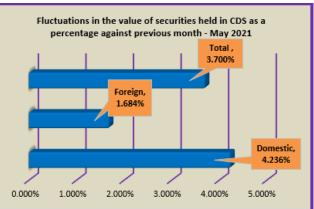
Securities Held in Custody (Nos.)	May-21	Apr-21	Mar-21	Feb-21	May-20
Domestic	104,169,102,536	95,468,192,323	93,039,013,397	89,662,628,464	77,265,135,676
Foreign	26,978,831,447	26,336,488,999	26,305,248,768	26,192,590,454	26,675,287,990
Total	131,147,933,983	121,804,681,322	119,344,262,165	115,855,218,918	103,940,423,666

Comparative Analysis on Fluctuations (Change)	May-21	Apr-21	Mar-21
Domestic	9.114%	2.611%	3.766%
Foreign	2.439%	0.119%	0.430%
Total	7.671%	2.062%	3.012%

Securities Held in Custody (Rs.)	Apr-21	Apr-21	Mar-21	Feb-21	May-20
Domestic	2,619,264,776,440	2,512,824,650,297	2,421,355,397,889	2,544,011,949,164	1,825,323,027,241
Foreign	678,866,841,315	667,622,974,417	682,540,189,416	704,795,462,318	517,100,656,751
Total	3,298,131,617,755	3,180,447,624,714	3,103,895,587,305	3,248,807,411,483	2,342,423,683,992

Comparative Analysis on Fluctuations (Change)	May-21	Apr-21	Mar-21
Domestic	4.236%	3.778%	-4.821%
Foreign	1.684%	-2.186%	-3.158%
Total	3.700%	2.466%	-4.460%



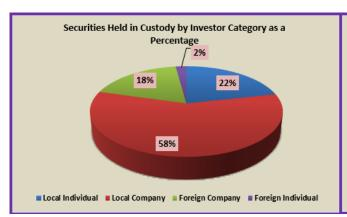




Value & Quantity of the Securities held in the CDS by Investor Category May 2021

Investor Category	Equity Holding	Corporate Debt Holding	Total Holding
Local Individual	27.064.066.422	250 204 107	20 222 250 620
Local Individual	27,964,066,423	259,284,197	28,223,350,620
Local Company	73,463,587,393	2,482,164,523	75,945,751,916
Foreign Company	24,182,679,141	2,250,000	24,184,929,141
Foreign Individual	2,792,366,243	1,536,063	2,793,902,306
Total	128,402,699,200	2,745,234,783	131,147,933,983

Investor Category	Equity Value	Corporate Debt Value	Total Value
Local Individual	557,362,733,889.26	26,032,819,181.39	583,395,553,070.65
Local marvidual	337,302,733,003.20	20,032,013,101.33	363,333,333,070.03
Local Company	1,786,507,643,184.74	249,361,580,184.43	2,035,869,223,369.17
Foreign Company	630,790,265,045.43	224,921,250.00	631,015,186,295.43
Foreign Individual	47,694,703,309.05	156,951,710.27	47,851,655,019.32
Total	3,022,355,345,428.48	275,776,272,326.09	3,298,131,617,754.57





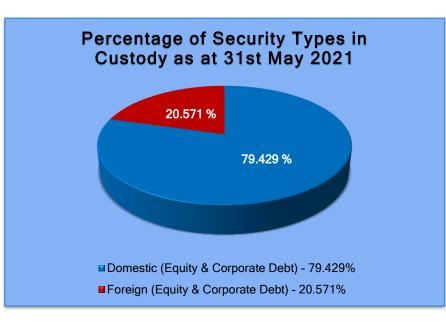


Holdings in CDS as at 31st May 2021

Holdings	Equity	Corporate Debt	Total
Domestic	101,427,653,816	2,741,448,720	104,169,102,536
Foreign	26,975,045,384	3,786,063	26,978,831,447

Market Value	Equity	Corporate Debt	Total
Domestic	2,343,870,377,074.00	275,394,399,365.82	2,619,264,776,439.82
Foreign	678,484,968,354.48	381,872,960.27	678,866,841,314.75

Quantity		Market Value (LKR)	
Equity	128,402,699,200	3,022,355,345,428.48	
Debentures	2,745,234,783	275,776,272,326.09	





De-Mat Percentages of Securities

DE-MAT PERCENTAGE FOR EQUITY
DE-MAT PERCENTAGE FOR CORPORATE DEBT

97.3%

100%



Corporate Actions and New Listings Completed in May 2021				
Debt IPO	Ceylon Electricity Board	CEB.D0511		
Equity IPO	Chrissworld Limited	CWL.N0000		
Rights Issue	National Development Bank PLC	NDB.N0000		