CDS INFOLINE

October 2021

Operational Highlights of Central Depository Systems (Pvt) Ltd of Sri Lanka (CDS)

(A fully owned subsidiary of Colombo Stock Exchange)

Phone: +9411 2356 456 Fax: +9411 2440396 Email: cds@cse.lk Website: www.cds.lk





October 2021

AT A GLANCE



Value of Securities (LKR) as at 31st Oct

Local Individual - 774,572,497,518.27 Local Institutional - 2,829,145,190,985.93 Foreign Individual - 54,535,533,566.31 Foreign Institutional - 913,768,699,505.38

Volume of Securities as at 31st Oct

Local Individual - 30,223,815,906 Local Institutional -76,068,595,503 Foreign Individual -2,756,150,486 Foreign Institutional -23,971,869,198





Main Operational Stats for 31st Oct

Total Number of Deposits - 7,563 De-Mat Accounts Opened - 3,105 Transfer of Shares - 3,084 Total e-Service Subscriptions - 4,675

Total De-Mat Accounts
(Excluding Multiple) as at 31st Oct

Local Individual - 645,529 Local Institutional - 11,715 Foreign Individual - 4,890 Foreign Institutional - 5,755



WWW.CDS.LK



Operational Highlights

| Major Operations | Oct-21 | Sep-21 | Aug-21 | Jul-21 | Jun-21 | May-21 | Oct-20 |
|-------------------------------|----------------|---------|---------|---------|---------|---------|---------|
| New Accounts (No.) | 3,105 | 3,624 | 2,490 | 2,361 | 2,342 | 2,134 | 2,380 |
| Deposits (No.) | * 7,563 | 9,104 | 12,449 | 16,717 | 3,766 | 17,228 | 318 |
| Withdrawals (No.) | 1 | 0 | 0 | 0 | 0 | 1 | 1 |
| Transfers (No.) | 3,084 | 2,238 | 2,621 | 2,697 | 1,421 | 1,426 | 1,345 |
| Trades (No.) - Equity | 646,015 | 804,206 | 951,075 | 451,149 | 484,399 | 333,058 | 549,189 |
| Trades (No.)-Closed End Funds | 0 | 0 | 0 | 0 | 0 | 0 | 63 |
| Market Days (No.) | 19 | 21 | 22 | 20 | 21 | 18 | 20 |
| Listed Companies (No.) | 288 | 287 | 287 | 285 | 285 | 284 | 285 |
| Participants (No.) | 44 | 44 | 44 | 44 | 45 | 45 | 45 |

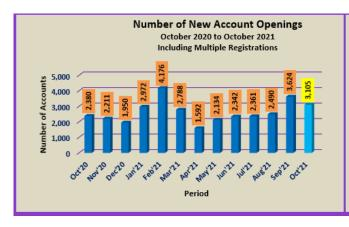
^{*}Deposits in October 2021 include 7,421 direct deposits made due to Subdivisions, Right Issues, Initial public Offers and Capitalization of Reserves.

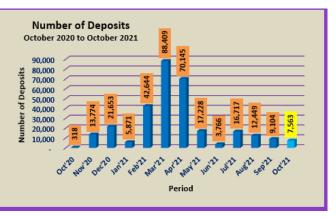
| e-Services Enrollment | As at 31 st Oct 2021 | Oct 2021 | As at 30 th Sept 2021 |
|-----------------------|---------------------------------|----------|----------------------------------|
| SMS | 37,350 | 2,154 | 35,196 |
| e-Statements | 71,889 | 2,521 | 69,368 |

Comparative analysis on monthly basis as a percentage

| | Oct 21 | Sep 21 | Aug 21 | Jul 21 | Jun 21 |
|-----------------------|-----------|-----------|-----------|-----------|-----------|
| New Accounts (No.) | -14.32 | 45.54 | 5.46 | 0.81 | 9.75 |
| Deposits (No.) | -16.93 | -26.87 | -25.53 | 343.89 | -78.14 |
| Trades (No.) - Equity | -19.67 | -15.44 | 110.81 | -6.86 | 45.44 |

| Annual Comparison | CUMALATIVE | | |
|-------------------------------|------------|-----------|--|
| | JAN - OCT | | |
| | 2021 | 2020 | |
| New Accounts (No.) | 27,584 | 13,430 | |
| Deposits (No.) | 273,896 | 77,188 | |
| Withdrawals (No.) | 4 | 4 | |
| Transfers (No.) | 24,372 | 14,238 | |
| Trades (No.) - Equity | 5,936,073 | 2,077,962 | |
| Trades (No.)-Closed End Funds | 0 | 377 | |







Number of CDS Accounts by Investor Category

| | Oct-21 | Sep-21 | Aug-21 | Jul-21 | Jun-21 | May-21 | Oct-20 |
|--|---------|---------|------------------|---------|---------|---------|---------|
| Local Individuals (No.) | 645,529 | 643,425 | 641,028 | 639,328 | 637,694 | 635,985 | 623,470 |
| Foreign Individuals (No.) | 4,890 | 4,885 | 4,877 | 4,875 | 4,872 | 4,869 | 4,824 |
| Local Companies (No.) | 11,715 | 11,572 | 11,481 | 403 | 11,294 | 11,207 | 10,614 |
| Foreign Companies (No.) | 5,755 | 5,751 | 5,746 | 5,736 | 5,718 | 5,713 | 5,669 |
| Total Excluding Multiple Registrations | 667,889 | 665,633 | 663,132 | 661,342 | 659,578 | 657,774 | 644,577 |
| Total De-Mat Accounts Including Multiple Registrations | 880,234 | 877,129 | 873 <i>,</i> 505 | 871,014 | 868,653 | 866,311 | 848,488 |

De-Mat Account Categories as a Percentage against Total Registrations Excluding Multiple Registrations (%)

| | Oct-21 | Sep-21 | Aug-21 | Jul-21 | Jun-21 | May-21 | Oct-20 |
|---|--------|--------|--------|--------|--------|--------|--------|
| | | | | | | | |
| Local Individuals (No.) | 96.65 | 96.66 | 96.67 | 96.67 | 96.68 | 96.69 | 96.73 |
| | | | | | | | |
| Foreign Individuals (No.) | 0.73 | 0.73 | 0.74 | 0.74 | 0.74 | 0.74 | 0.75 |
| | | | | | | | |
| Local Companies (No.) | 1.75 | 1.74 | 1.73 | 1.72 | 1.71 | 1.70 | 1.65 |
| | | | | | | | |
| Foreign Companies (No.) | 0.86 | 0.86 | 0.87 | 0.87 | 0.87 | 0.87 | 0.88 |
| Total | | | | | | | |
| Excluding Multiple Registrations | 100.00 | 100.00 | 100.00 | 100.00 | 100.00 | 100.00 | 100.00 |







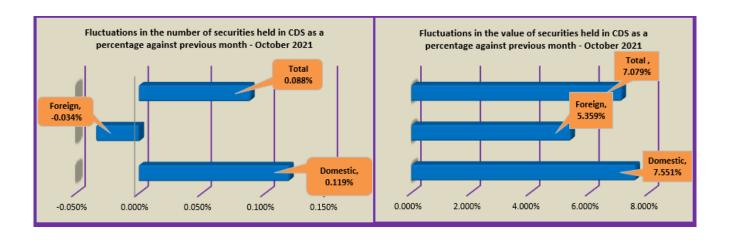
Value & Quantity of the Securities held in the CDS

| Securities Held in Custody (Nos.) | Oct-21 | Sep-21 | Aug-21 | Jul-21 | Oct-20 |
|--------------------------------------|-----------------|-----------------|-----------------|-----------------|-----------------|
| Domestic | 106,292,411,409 | 106,165,619,739 | 105,508,334,883 | 104,592,978,179 | 88,110,074,120 |
| Foreign | 26,728,019,684 | 26,737,243,140 | 26,866,722,185 | 26,908,900,592 | 26,228,095,519 |
| Total | 133,020,431,093 | 132,902,862,879 | 132,375,057,068 | 131,501,878,771 | 114,338,169,639 |

| Comparative Analysis on Fluctuations (Change) | Oct-21 | Sep-21 | Aug-21 |
|---|---------|---------|---------|
| Domestic | 0.119% | 0.623% | 0.875% |
| Foreign | -0.034% | -0.482% | -0.157% |
| Total | 0.088% | 0.399% | 0.664% |

| Securities Held in Custody (Rs.) | Oct-21 | Sep-21 | Aug-21 | Jul-21 | Oct-20 |
|-------------------------------------|-------------------|-------------------|-------------------|-------------------|-------------------|
| Domestic | 3,603,717,688,504 | 3,350,715,779,324 | 3,192,519,286,315 | 2,890,648,337,246 | 2,131,216,210,722 |
| Foreign | 968,304,233,072 | 919,054,728,505 | 856,156,304,827 | 723,521,466,749 | 583,859,541,010 |
| Total | 4,572,021,921,576 | 4,269,770,507,829 | 4,048,675,591,142 | 3,614,169,803,995 | 2,715,075,751,732 |

| Comparative Analysis on Fluctuations (Change) | Oct-21 | Sep-21 | Aug-21 |
|---|--------|--------|---------|
| Domestic | 7.551% | 4.955% | 10.443% |
| Foreign | 5.359% | 7.347% | 18.332% |
| Total | 7.079% | 5.461% | 12.022% |

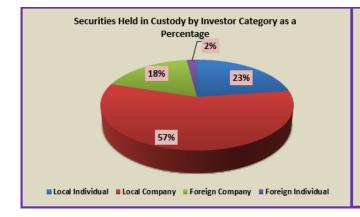




Value & Quantity of the Securities held in the CDS by Investor Category October 2021

| Investor Category | Equity Holding | Corporate Debt Holding | Total Holding |
|--------------------|-----------------|------------------------|-----------------|
| | | | |
| Local Individual | 29,953,785,749 | 270,030,157 | 30,223,815,906 |
| | | | |
| Local Company | 73,465,305,018 | 2,603,290,485 | 76,068,595,503 |
| | | | |
| Foreign Company | 23,969,619,198 | 2,250,000 | 23,971,869,198 |
| | | | |
| Foreign Individual | 2,754,687,773 | 1,462,713 | 2,756,150,486 |
| | | | |
| Total | 130,143,397,738 | 2,877,033,355 | 133,020,431,093 |

| Investor Category | Equity Value | Corporate Debt Value | Total Value | |
|--------------------|----------------------|----------------------|----------------------|--|
| Local Individual | 747,353,368,388.02 | 27,219,129,130.25 | 774,572,497,518.27 | |
| Local Company | 2,567,638,360,070.79 | 261,506,830,915.14 | 2,829,145,190,985.93 | |
| Foreign Company | 913,543,778,255.38 | 224,921,250.00 | 913,768,699,505.38 | |
| Foreign Individual | 54,385,705,967.50 | 149,827,598.81 | 54,535,533,566.31 | |
| Total | 4,282,921,212,681.69 | 289,100,708,894.20 | 4,572,021,921,575.89 | |





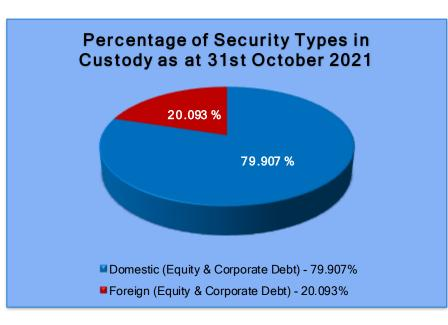


Holdings in CDS as at 31st October 2021

| Holdings | Equity | Corporate Debt | Total |
|----------|-----------------|----------------|-----------------|
| Domestic | 103,419,090,767 | 2,873,320,642 | 106,292,411,409 |
| Foreign | 26,724,306,971 | 3,712,713 | 26,728,019,684 |

| Market Value | Equity | Corporate Debt | Total |
|--------------|----------------------|--------------------|----------------------|
| Domestic | 3,314,991,728,458.81 | 288,725,960,045.39 | 3,603,717,688,504.20 |
| | | | |
| Foreign | 967,929,484,222.88 | 374,748,848.81 | 968,304,233,071.69 |

| | Quantity | Market Value (LKR) |
|------------|-----------------|----------------------|
| Equity | 130,143,397,738 | 4,282,921,212,681.69 |
| Debentures | 2,877,033,355 | 289,100,708,894.20 |





De-Mat Percentages of Securities

DE-MAT PERCENTAGE FOR EQUITY
DE-MAT PERCENTAGE FOR CORPORATE DEBT

97.3%

100%



| Corporate Actions and New Listings Completed in October 2021 | | | | |
|--|--------------------------------------|------------|--|--|
| Debt IPO | LOLC Ceylon Holdings PLC | LOCH.D0528 | | |
| Scrip Dividend | Amana Bank PLC | ABL.N0000 | | |
| Sub-Divisions | Associated Motor Finance Company PLC | AMF.N0000 | | |