

CDS INFOLINE

February 2022

Operational Highlights of Central Depository Systems (Pvt) Ltd of Sri Lanka (CDS)

(A fully owned subsidiary of Colombo Stock Exchange)

Phone: +94 11 2 356 456 Fax: +94 11 2 440 396 Email: cds@cse.lk Website: www.cds.lk

FEBRUARY 2022

AT A GLANCE

Highlights

 3,362 new CDS Accounts opened in Feb 2022



TOTAL VALUE OF SECURITIES HELD IN CDS LKR 5,278,363,681,810.92



TOTAL NUMBER OF SHARES HELD IN CDS 137,952,007,267



NUMBER OF CDS ACCOUNTS BY INVESTOR CATEGORY

VALUE OF SECURITIES BY INVESTOR CATEGORY



NUMBER OF SECURITIES BY INVESTOR CATEGORY





3,362 NEW CDS ACCOUNTS



23,000 DEPOSITS



3,214 INTER/INTRA SECURITIES TRANSFERS



5,240 E-SERVICE SUBSCRIPTIONS



Operational Highlights

Major Operations	Feb-22	Jan-22	Dec-21	Nov-21	Oct-21	Sep-21	Feb-21
New Accounts (No.)	3,362	7,026	5,559	4,262	3,105	3,624	4,176
Deposits (No.)	*23,000	17,757	43,387	12,159	7,563	9,104	42,644
Withdrawals (No.)	0	0	1	0	1	0	1
Transfers (No.)	3,214	3,041	2,659	2,406	3,084	2,238	3,036
Trades (No.) - Equity	819,556	1,120,079	1,103,653	1,091,782	646,015	804,206	575,089
Trades (No.)-Closed End Funds	0	0	0	0	0	0	0
Market Days (No.)	18	19	23	20	19	21	18
Listed Companies (No.)	298	297	296	290	288	287	283
Participants (No.)	44	44	44	44	44	44	45

^{*}Deposits in February 2022 include 22,694 direct deposits made due to Subdivisions, Right Issues, Initial public Offers and Capitalization of Reserves.

e-Services Enrollment	As at 28th Feb 2022	Feb 2021	As at 31st Jan 2022
SMS	52,280	2,453	49,827
e-Statements	88,669	2,787	85,882

Comparative analysis on monthly basis as a percentage

on morning sadio ao a	Feb 22	Jan 22	Dec 21	Nov 21	Oct 21
New Accounts (No.)	-52.15	26.39	30.43	37.26	-14.32
Deposits (No.)	29.53	-59.07	256.83	60.77	-16.93
Trades (No.) - Equity	-26.83	1.49	1.09	69.00	-19.67

Annual Comparison	CUMALATIVE		
	JAN - FEB		
	2022 2021		
New Accounts (No.)	10,388	7,148	
Deposits (No.)	40,757	48,515	
Withdrawals (No.)	0	1	
Transfers (No.)	6,255	4,945	
Trades (No.) - Equity	1,939,635	1,538,046	
Trades (No.)-Closed End Funds	0	0	





Number of CDS Accounts by Investor Category

	Feb-22	Jan-22	Dec-21	Nov-21	Oct-21	Sep-21	Feb-21
Local Individuals (No.)							
	660,297	657,914	652,645	648,658	645,529	643,425	631,339
Foreign Individuals (No.)							
	4,913	4,908	4,895	4,894	4,890	4,885	4,848
Local Companies (No.)							
	12,303	12,172	12,002	11,836	11,715	11,572	10,917
Foreign Companies (No.)							
	5,788	5,779	5,767	5,760	5,755	5,751	5,697
Total							
Excluding Multiple Registrations	683,301	680,773	675,309	671,148	667,889	665,633	652,801
Total De-Mat Accounts							
Including Multiple Registrations	900,443	897,081	890,055	884,496	880,234	877,129	859,797

De-Mat Account Categories as a Percentage against Total Registrations Excluding Multiple Registrations (%)

wat Account Gategories as a Ferentiage against Fotal Registrations Excitating Multiple Registrations (70)						, ,	
	Feb-22	Jan-22	Dec-21	Nov-21	Oct-21	Sep-21	Feb-21
Local Individuals (No.)	96.63	96.64	96.64	96.65	96.65	96.66	96.71
Foreign Individuals (No.)	0.72	0.72	0.72	0.73	0.73	0.73	0.74
Local Companies (No.)	1.80	1.79	1.78	1.76	1.75	1.74	1.67
Foreign Companies (No.)	0.85	0.85	0.85	0.86	0.86	0.86	0.87
Total							
Excluding Multiple Registrations	100.00	100.00	100.00	100.00	100.00	100.00	100.00







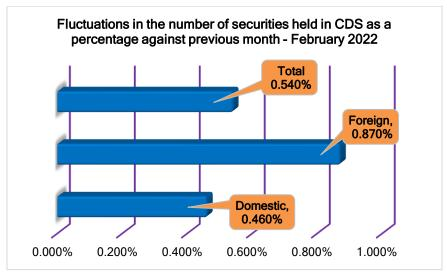
Value & Quantity of the Securities held in the CDS

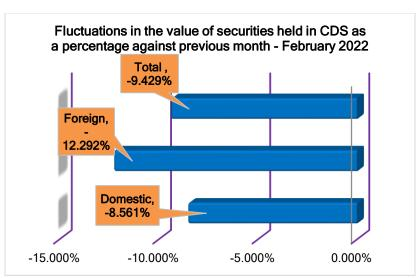
Securities Held in Custody (Nos.)	Feb-22	Jan-22	Dec-21	Nov-21	Feb-21
Domestic	111,057,641,546	110,548,708,868	109,546,352,370	109,546,352,370	89,662,628,464
Foreign	26,894,365,721	26,662,409,402	26,873,376,396	26,873,376,396	26,192,590,454
Total	137,952,007,267	137,211,118,270	109,546,352,370	109,546,352,370	115,855,218,918

Comparative Analysis on Fluctuations (Change)	Feb-22	Jan-22	Dec-21
Domestic	0.460%	0.915%	1.907%
Foreign	0.870%	-0.785%	0.928%
Total	0.540%	0.580%	1.712%

Securities Held in Custody (Rs.)	Feb-22	Jan-22	Dec-21	Nov-21	Feb-21
Domestic					
	4,089,415,912,123	4,472,312,293,581	4,215,832,232,470	4,035,100,904,931	2,544,011,949,164
Foreign					
	1,188,947,769,688	1,355,578,346,966	1,287,425,965,920	1,107,948,204,936	704,795,462,318
Total	5,278,363,681,811	5,827,890,640,547	5,503,258,198,390	5,143,049,109,867	3,248,807,411,482

Comparative Analysis on Fluctuations (Change)	Feb-22	Jan-22	Dec-21
Domestic	-8.561%	6.084%	4.479%
Foreign	-12.292%	5.294%	16.199%
Total	-9.429%	5.899%	7.004%



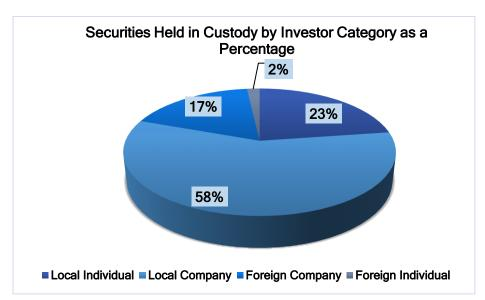


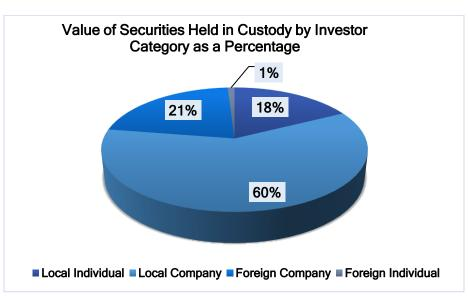


Value & Quantity of the Securities held in the CDS by Investor Category February 2022

Investor Category	Equity Holding	Corporate Debt Holding	Total Holding
Local Individual	31,115,043,027	253,958,311	31,369,001,338
Local Company	77,216,829,841	2,471,810,367	79,688,640,208
Foreign Company	24,414,344,890	2,250,000	24,416,594,890
Foreign Individual	2,476,311,118	1,459,713	2,477,770,831
Total	135,222,528,876	2,729,478,391	137,952,007,267

Investor Category	Equity Value	Corporate Debt Value	Total Value
Local Individual	901,860,253,328.40	25,885,040,027.67	927,745,293,356.07
Local Company	2,915,952,870,497.95	245,717,748,269.14	3,161,670,618,767.09
Foreign Company	1,136,721,377,555.90	224,921,250.00	1,136,946,298,805.90
Foreign Individual	51,850,226,887.55	151,243,994.31	52,001,470,881.86
Total	5,006,384,728,269.80	271,978,953,541.12	5,278,363,681,810.92





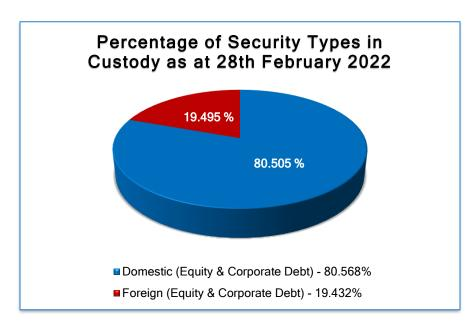


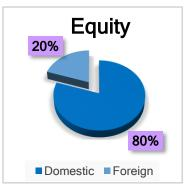
Holdings in CDS as of 28th February 2022

Holdings	Equity	Corporate Debt	Total
Domestic	108,331,872,868	2,725,768,678	111,057,641,546
Foreign	26,890,656,008	3,709,713	26,894,365,721

Market Value	Equity	Corporate Debt	Total
Domestic	3,817,813,123,826.35	271,602,788,296.81	4,089,415,912,123.16
Foreign	1,188,571,604,443.45	376,165,244.31	1,188,947,769,687.76

	Quantity	Market Value (LKR)
Equity	135,222,528,876	5,006,384,728,269.80
Debentures	2,729,478,391	271,978,953,541.12







De-Mat Percentages of Securities

DE-MAT PERCENTAGE FOR EQUITY 97.3%
DE-MAT PERCENTAGE FOR CORPORATE DEBT 100%

Corporate Actions and New Listings Completed in February 2022				
Equity IPO	Hela Apparel Holdings PLC	HELA.N0000		