

CDS INFOLINE

March 2022

Operational Highlights of Central Depository Systems (Pvt) Ltd of Sri Lanka (CDS)

(A fully owned subsidiary of Colombo Stock Exchange)

Phone: +94 11 2 356 456 Fax: +94 11 2 440 396 Email: cds@cse.lk Website: www.cds.lk

MARCH 2022

AT A GLANCE

Highlights

- 2,342 new CDS Accounts opened in March 2022
- Co-operative Insurance Company PLC appointed CDS as the Registrars



TOTAL VALUE OF SECURITIES HELD IN CDS LKR 3,919,921,792,655.54



TOTAL NUMBER OF SHARES HELD IN CDS 139,104,148,812

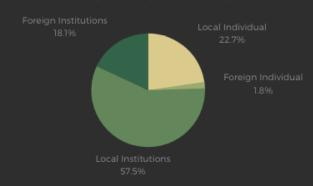


NUMBER OF CDS ACCOUNTS BY INVESTOR CATEGORY

VALUE OF SECURITIES BY INVESTOR CATEGORY



NUMBER OF SECURITIES BY INVESTOR CATEGORY





2,342NEW CDS ACCOUNTS



23,803 DEPOSITS



4,088 INTER/INTRA SECURITIES TRANSFERS



3,627 E-SERVICE SUBSCRIPTIONS



Operational Highlights

Major Operations	Mar-22	Feb-22	Jan-22	Dec-21	Nov-21	Oct-21	Mar-21
New Accounts (No.)	2,342	3,362	7,026	5,559	4,262	3,105	2,788
Deposits (No.)	*23,803	23,000	17,757	43,387	12,159	7,563	88,409
Withdrawals (No.)	0	0	0	1	0	1	0
Transfers (No.)	4,088	3,214	3,041	2,659	2,406	3,084	3,205
Trades (No.) - Equity	497,155	819,556	1,120,079	1,103,653	1,091,782	646,015	331,453
Trades (No.)-Closed End Funds	0	0	0	0	0	0	0
Market Days (No.)	21	18	19	23	20	19	22
Listed Companies (No.)	296	298	297	296	290	288	282
Participants (No.)	44	44	44	44	44	44	45

^{*}Deposits in March 2022 include 23,303 direct deposits made due to Subdivisions, Right Issues, Initial public Offers and Capitalization of Reserves.

e-Services Enrollment	As at 31st March 2022	Mar 2021	As at 28 th Feb 2022
SMS	53,931	1,651	52,280
e-Statements	90,645	1,976	88,669

Comparative analysis on monthly basis as a percentage

	Mar 22	Feb 22	Jan 22	Dec 21	Nov 21
New Accounts (No.)	-30.34	-52.15	26.39	30.43	37.26
Deposits (No.)	3.49	29.53	-59.07	256.83	60.77
Trades (No.) - Equity	-39.34	-26.83	1.49	1.09	69.00

Annual Comparison	CUMALATIVE		
	JAN - MAR		
	2022 2021		
New Accounts (No.)	12,730	9,936	
Deposits (No.)	64,560	136,924	
Withdrawals (No.)	0	1	
Transfers (No.)	10,343	8,150	
Trades (No.) - Equity	2,436,790	1,869,499	
Trades (No.)-Closed End Funds	0	0	



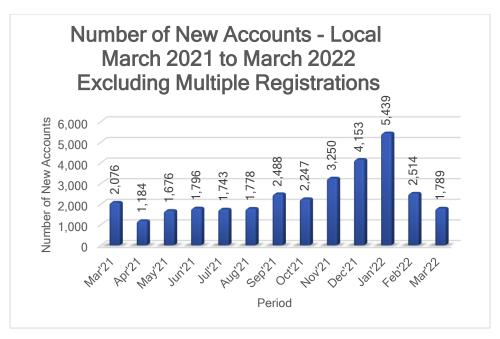


Number of CDS Accounts by Investor Category

	Mar-22	Feb-22	Jan-22	Dec-21	Nov-21	Oct-21	Mar-21
Local Individuals (No.)							
	661,948	660,297	657,914	652,645	648,658	645,529	633,255
Foreign Individuals (No.)							
	4,920	4,913	4,908	4,895	4,894	4,890	4,855
Local Companies (No.)							
	12,441	12,303	12,172	12,002	11,836	11,715	11,077
Foreign Companies (No.)							
	5,794	5,788	5,779	5,767	5,760	5,755	5,705
Total							
Excluding Multiple Registrations	685,103	683,301	680,773	675,309	671,148	667,889	654,892
Total De-Mat Accounts							
Including Multiple Registrations	902,785	900,443	897,081	890,055	884,496	880,234	862,585

De-Mat Account Categories as a Percentage against Total Registrations Excluding Multiple Registrations (%)

De-Mat Account Categories as a Fercentage against Total Negistrations Excluding Multiple Negistrations (70)							
	Mar-22	Feb-22	Jan-22	Dec-21	Nov-21	Oct-21	Mar-21
Local Individuals (No.)	96.62	96.63	96.64	96.64	96.65	96.65	96.70
Foreign Individuals (No.)	0.72	0.72	0.72	0.72	0.73	0.73	0.74
Local Companies (No.)	1.82	1.80	1.79	1.78	1.76	1.75	1.69
Foreign Companies (No.)	0.85	0.85	0.85	0.85	0.86	0.86	0.87
Total							
Excluding Multiple Registrations	100.00	100.00	100.00	100.00	100.00	100.00	100.00







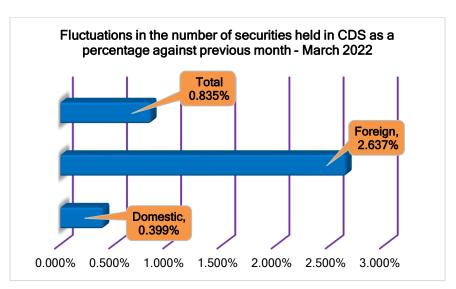
Value & Quantity of the Securities held in the CDS

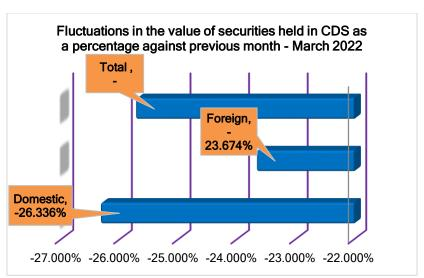
Securities Held in Custody (Nos.)	Mar-22	Feb-22	Jan-22	Dec-21	Mar-21
Domestic	111,500,668,867	111,057,641,546	110,548,708,868	109,546,352,370	93,039,013,397
Foreign	27,603,479,945	26,894,365,721	26,662,409,402	26,873,376,396	26,305,248,768
Total	139,104,148,812	137,952,007,267	137,211,118,270	109,546,352,370	119,344,262,165

Comparative Analysis on Fluctuations (Change)	Mar-22	Feb-22	Jan-22
Domestic	0.399%	0.460%	0.915%
Foreign	2.637%	0.870%	-0.785%
Total	0.835%	0.540%	0.580%

Securities Held in Custody (Rs.)	Mar-22	Feb-22	Jan-22	Dec-21	Mar-21
Domestic					
	3,012,442,245,942	4,089,415,912,123	4,472,312,293,581	4,215,832,232,470	2,421,355,397,889
Foreign					
	907,479,546,713	1,188,947,769,688	1,355,578,346,966	1,287,425,965,920	682,540,189,416
Total	3,919,921,792,656	5,278,363,681,811	5,827,890,640,547	5,503,258,198,390	3,103,895,587,305

Comparative Analysis on Fluctuations (Change)	Mar-22	Feb-22	Jan-22
Domestic	-26.336%	-8.561%	6.084%
Foreign	-23.674%	-12.292%	5.294%
Total	-25.736%	-9.429%	5.899%



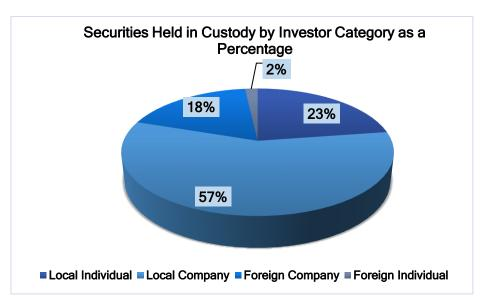


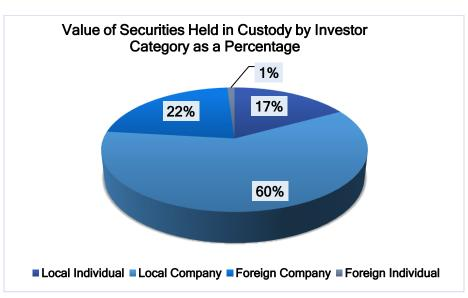


Value & Quantity of the Securities held in the CDS by Investor Category March 2022

Investor Category	Equity Holding	Corporate Debt Holding	Total Holding
Local Individual	31,280,564,718	256,965,710	31,537,530,428
Local Company	77,494,335,472	2,468,802,967	79,963,138,439
Foreign Company	25,119,442,610	2,250,000	25,121,692,610
Foreign Individual	2,480,327,622	1,459,713	2,481,787,335
Total	136,374,670,422	2,729,478,390	139,104,148,812

Investor Category	Equity Value	Corporate Debt Value	Total Value
Local Individual	640,355,206,716.86	26,088,654,366.14	666,443,861,083.00
Local Company	2,100,562,405,394.61	245,435,979,464.67	2,345,998,384,859.28
Foreign Company	865,969,892,505.15	224,921,250.00	866,194,813,755.15
Foreign Individual	41,133,372,848.80	151,360,109.31	41,284,732,958.11
Total	3,648,020,877,465.42	271,900,915,190.12	3,919,921,792,655.54





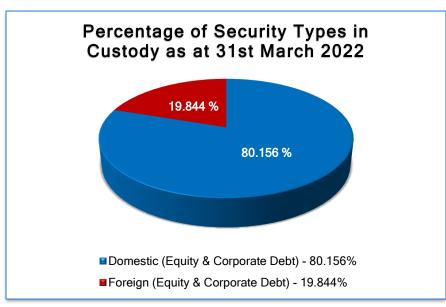


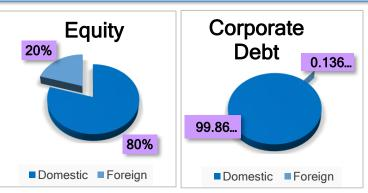
Holdings in CDS as of 31st March 2022

Holdings	Equity	Corporate Debt	Total
Domestic	108,774,900,190	2,725,768,677	111,500,668,867
Foreign	27,599,770,232	3,709,713	27,603,479,945

Market Value	Equity	Corporate Debt	Total
Domestic	2,740,917,612,111.47	271,524,633,830.81	3,012,442,245,942.28
Foreign	907,103,265,353.95	376,281,359.31	907,479,546,713.26

Quantity		Market Value (LKR)	
Equity	136,374,670,422	3,648,020,877,465.42	
Debentures	2,729,478,390	271,900,915,190.12	





De-Mat Percentages of Securities

DE-MAT PERCENTAGE FOR EQUITY 97.3%
DE-MAT PERCENTAGE FOR CORPORATE DEBT 100%



Corporate Actions and New Listings Completed in March 2022				
Equity IPO	Exterminators Limited	EXT.N0000		
Sub-Division of Shares	Ceylon Cold Stores PLC	CCS.N0000		
Rights Issues	Agstar PLC	AGST.N0000 AGST.X0000		
	HVA Foods PLC	HVA.N0000		
	DFCC Bank PLC	DFCC.N0000		
Scrip Dividends		NTB.N0000		
	Nations Trust Bank PLC	NTB.X0000		