INFOLINE

Central Depository Systems (Pvt) Ltd. Sri Lanka



May 2015

Operational Highlights of Central Depository Systems (Pvt) Ltd. of Sri Lanka (CDS) (A fully owned subsidiary of Colombo Stock Exchange)

> Tel: 2356456 Fax: 2440396 E-mail: <u>cds@cse.lk</u> Website: <u>www.cds.lk</u>

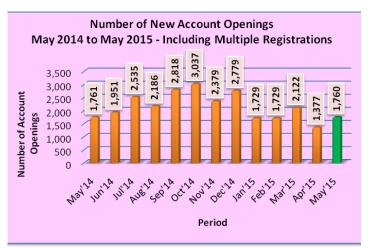
Major Operations	May-15	Apr-15	Mar-15	Feb-15	Jan-15	Dec-14	May-14
New Accounts (No.)	1,760	1,377	2,122	1,729	1,729	2,779	1,761
Deposits (No.)	* 3907	22,433	2,332	7,502	5,429	6,593	1,772
Withdrawals (No.)	0	1	3	1	1	6	2
Transfers (No.)	2,080	2,185	2,204	2,056	1,725	2,215	2,727
Trades (No.) - Equity	158,055	108,322	100,581	132,291	147,116	103,392	116,771
Trades (No.)-Closed End Funds	51	26	58	77	60	58	91
Market Days (No.)	19	19	21	17	18	22	19
Listed Companies (No.)	297	297	296	295	295	294	293
Participants (No.)	51	50	50	50	50	50	46

Operational Highlights

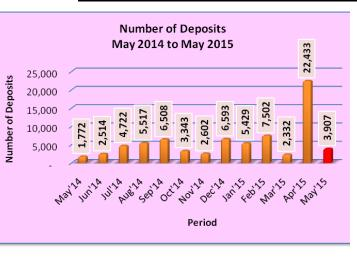
Deposits in April 2015 include 20,786 direct deposits made due to Subdivisions, Right Issues, Initial public Offers and Capitalization of Reserves.

Comparative analysis on monthly basis

	May-15	Apr-15	Mar-15	Feb-15	Jan-15
New Accounts (No.)	27.81	-35.11	22.73	0.00	-37.78
Deposits (No.)	-82.58	861.96	-68.91	38.18	-17.66
Trades (No.) - Equity	45.91	7.70	-23.97	-10.08	42.29



	2015	2014	
	CUMALATIVE		
	JAN-MAY		
New Accounts (No.)	8,717	9,971	
Deposits (No.)	41,603	24,701	
Withdrawals (No.)	6	4	
Transfers (No.)	10,250	9,737	
Trades (No.) - Equity	646,365	566,587	
Trades (No.)-Closed End Funds	272	344	



eServices Enrollment	As at 31 st April 2015	15-May	As at 31 st May 2015
SMS	3,297	671	3,968
eStatement	3,409	783	4,192



Operational Highlights of Central Depository Systems (Pvt) Ltd. of Sri Lanka (CDS) (A fully owned subsidiary of Colombo Stock Exchange) Tel: 2356456 Fax: 2440396 E-mail: cds@cse.lk Website: www.cds.lk

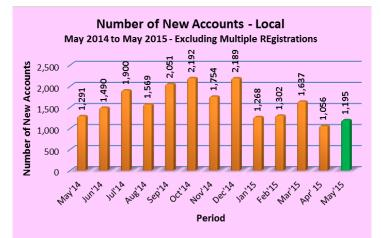
Number of CDS Accounts by Investor Category

De-Mat Accounts in CDS

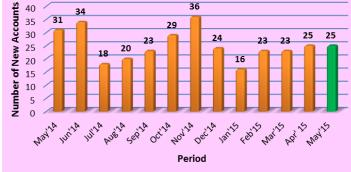
	May-15	Apr-15	Mar-15	Feb-15	Jan-15	Dec-14	May-14
Local Individuals (No.)	567,137	565,966	564,943	563,336	562,052	560,828	548,053
Foreign Individuals (No.)	4,438	4,424	4,420	4,410	4,401	4,396	4,336
Local Companies (No.)	8,768	8,744	8,711	8,681	8,663	8,619	8,249
Foreign Companies (No.)	4,775	4,764	4,743	4,730	4,716	4,705	4,581
Total(Excluding Multiple Registrations)	585,118	583,898	582,817	581,157	579,832	578,548	565,219
Total De-Mat Accounts Including Multiple Registrations	768,062	764,924	762,802	761,073	759,344	756,564	740,017

De-Mat Account Categories as a Percentage against Total Registrations Excluding Multiple Registrations (%)

	15-May %	15-Apr %	15-Mar %	15-Feb %	15-Jan %	15-Dec %	14-May %
Local Individuals (No.)	96.93	96.93	96.93	96.93	96.93	96.94	96.96
Foreign Individuals (No.)	0.76	0.76	0.76	0.76	0.76	0.76	0.77
Local Companies (No.)	1.50	1.50	1.49	1.49	1.49	1.49	1.46
Foreign Companies (No.)	0.82	0.82	0.81	0.81	0.81	0.81	0.81
Total(Excluding Multiple Registrations)	100	100	100	100	100	100	100



Number of New CDS Accounts - Foreign May 2014 to May 2015 - Excluding Multiple Registrations





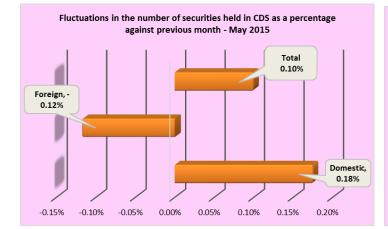
Value & Quantity of the Securities held in the CDS

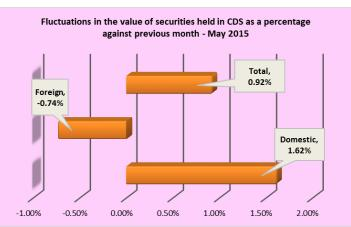
Securities Held in Custody (Nos.)	May-15	Apr-15	Mar-15	Feb-15	May-14
Domestic	58,667,184,023	58,564,625,885	58,417,879,216	58,389,956,915	53,901,889,860
Foreign	20,183,963,972	20,207,838,958	20,577,622,187	20,562,841,790	18,529,445,616
Total	78,851,147,995	78,772,464,843	78,995,501,403	78,952,798,705	72,431,335,476

Comparative Analysis on Fluctuations(Change)	May-15	Apr-15	Mar-15
Domestic	0.18%	0.25%	0.05%
Foreign	-0.12%	-1.80%	0.07%
Total	0.10%	-0.28%	0.05%

Securities Held in Custody (Rs.)	May-15	Apr-15	Mar-15	Feb-15	May-14
Domestic	2,125,705,436,615	2,091,890,037,701	1,984,314,578,530	2,103,542,007,208	1,719,414,313,106
Foreign	865,275,156,179	871,737,198,086	827,536,852,314	886,180,005,353	729,993,496,013
Total	2,990,980,592,794	2,963,627,235,786	2,811,851,430,845	2,989,722,012,560	2,449,407,809,119

Comparative Analysis on Fluctuations(Change)	May-15	Apr-15	Mar-15
Domestic	1.62%	5.42%	-5.67%
Foreign	-0.74%	5.34%	-6.62%
Total	0.92%	5.40%	-5.95%





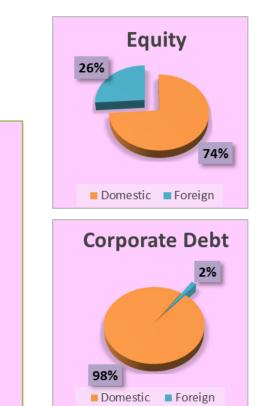


Operational Highlights of Central Depository Systems (Pvt) Ltd. of Sri Lanka (CDS) (A fully owned subsidiary of Colombo Stock Exchange) Tel: 2356456 Fax: 2440396 E-mail: cds@cse.lk Website: www.cds.lk

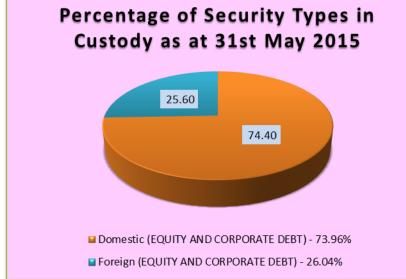
Holdings in CDS as at 31st May 2015

HOLDINGS	Equity	Corporate Debt	Total
Domestic	57,062,479,682	1,604,704,341	58,667,184,023
Foreign	20,153,974,668	29,989,304	20,183,963,972

MARKET VALUE	Equity	Corporate Debt	Total
Domestic	1,950,919,373,885	174,786,062,730	2,125,705,436,615
Foreign	862,141,674,620	3,133,481,559	865,275,156,179



	Quantity	Market Value(LKR)
Equity	77,216,454,350	2,813,061,048,505
Debentures	1,634,693,645	177,919,544,289



De-Mat Percentages of Securities

DE-MAT PERCENTAGE FOR EQUITY	94%
DE-MAT PERCENTAGE FOR CORPORATE DEBT	95%



Corporate Actions and New Listings

Number of Corporate Actions and New Listings – April 2015			
Rights Issues	Gestetner of Ceylon PLC (1)	GEST.R0000	
	Hemas Holdings PLC (1)	HHL.R0000	
ESOPs	Hatton National Bank PLC (2)	HNB.N0000	
		HNB.X0000	
Sub Divisions	Sinhaputhra Finance PLC (2)	SFL.N0000	
		SFL.P0000	