# INFOLINE

Central Depository Systems (Pvt) Ltd.

Sri Lanka

## October 2015



Operational Highlights of
Central Depository Systems (Pvt) Ltd.
of Sri Lanka (CDS)

(A fully owned subsidiary of Colombo Stock Exchange)

Tel: 2356456 Fax: 2440396 E-mail: cds@cse.lk Website: www.cds.lk



Tel: 2356456 Fax: 2440396 E-mail: <a href="mailto:cds@cse.lk">cds@cse.lk</a>
Website: <a href="mailto:www.cds.lk">www.cds.lk</a>

### **Operational Highlights**

Major Operations	Oct-15	Sep-15	Aug-15	Jul-15	Jun-15	May-15	Oct-14
New Accounts (No.)	1,962	3,073	2,358	4,712	3,685	1,760	3,037
Deposits (No.)	3,640*	9,754	4,941	22,291	6,749	3,907	3,343
Withdrawals (No.)	3	7	0	0	0	0	5
Transfers (No.)	3,046	3,329	2,652	1,952	2,268	2,080	4,852
Trades (No.) - Equity	142,128	120,118	188,097	136,032	124,085	158,055	207,630
Trades (No.)-Closed End Funds	74	24	95	54	36	51	74
Market Days (No.)	21	21	21	21	21	19	20
Listed Companies (No.)	294	296	296	297	297	297	292
Participants (No.)	52	51	51	51	51	51	48

❖ Deposits in October 2015 include 2,857 direct deposits made due to Subdivisions, Right Issues, Initial public Offers and

Capitalization of Reserves.

### Comparative analysis on monthly basis

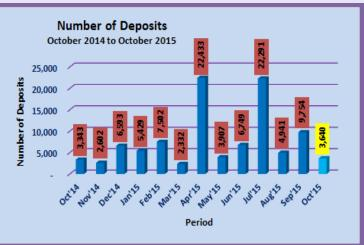
	Oct 15	Sep 15	Aug 15	Jul 15	Jun 15
New Accounts (No.)	-36.15	30.32	-49.96	27.87	109.38
Deposits (No.)	-62.68	97.41	-77.83	230.29	72.74
Trades (No.) - Equity	18.32	-36.14	38.27	9.63	-21.49

	CUMALATIVE		
	JAN-OCT		
New Accounts (No.)	24,507	22,498	
Deposits (No.)	88,978	47,305	
Withdrawals (No.)	16	11	
Transfers (No.)	23,497	25,787	
Trades (No.) - Equity	1,356,825	1,645,349	
Trades (No.)-Closed End Funds	555	712	

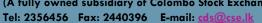
2015

2014





eServices Enrollment	As at 31st Oct. 2015	Oct-15	As at 30th Sep. 2015
SMS	7,838	334	7,504
e-Statements	8,356	574	7,782



Website: www.cds.lk



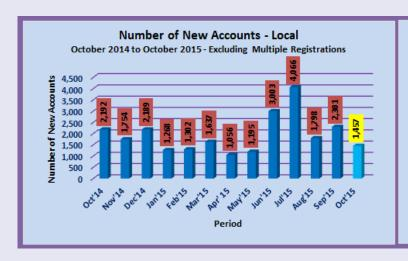
### **Number of CDS Accounts by Investor Category**

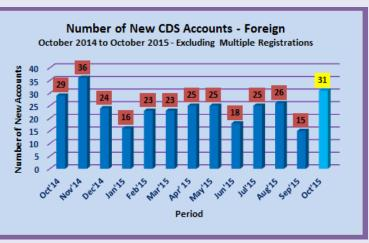
#### **De-Mat Accounts in CDS**

	Oct-15	Sep-15	Aug-15	Jul-15	Jun-15	May-15	Oct-14
Local Individuals (No.)	579,535	578,123	575,859	574,106	570,103	567,137	557,017
Foreign Individuals (No.)	4,473	4,468	4,460	4,453	4,446	4,438	4,376
Local Companies (No.)	8,995	8,950	8,913	8,868	8,805	8,768	8,487
Foreign Companies (No.)	4,855	4,829	4,822	4,803	4,785	4,775	4,665
Total							
Excluding Multiple Registrations	597,858	596,370	594,054	592,230	588,139	585,118	574,545
Total De-Mat Accounts Including Multiple Registrations	783,852	781,889	778,816	776,458	771,746	768,062	752,544

#### De-Mat Account Categories as a Percentage against Total Registrations Excluding Multiple Registrations (%)

	Oct-15	Sep-15	Aug-15	Jul-15	Jun-15	May-15	Oct-14
Local Individuals (No.)	96.94	96.94	96.94	96.94	96.93	96.93	96.95
Foreign Individuals (No.)	0.75	0.75	0.75	0.75	0.76	0.76	0.76
Local Companies (No.)	1.50	1.50	1.50	1.50	1.50	1.50	1.48
Foreign Companies (No.)	0.81	0.81	0.81	0.81	0.81	0.82	0.81
Total Excluding Multiple Registrations	100.00	100.00	100.00	100.00	100.00	100.00	100.00







Website: www.cds.lk

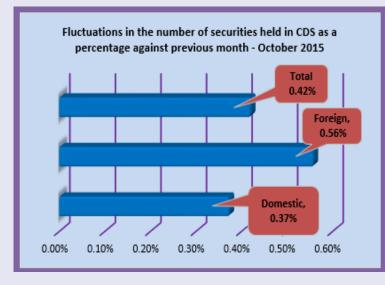
## Value & Quantity of the Securities held in the CDS

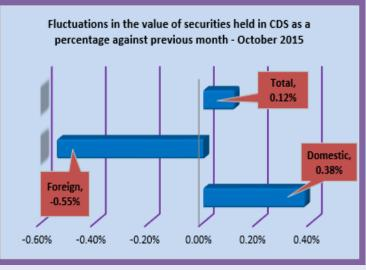
Securities Held in Custody (Nos.)	Oct-15	Sep-15	Aug-15	Jul-15	Oct-14
Domestic	59,923,549,633	59,700,781,044	59,510,518,225	59,556,920,936	57,026,693,259
Foreign	20,417,623,689	20,304,420,151	20,330,966,752	20,388,315,365	20,016,228,827
Total	80,341,173,322	80,005,201,195	79,841,484,977	79,945,236,301	77,042,922,086

Comparative Analysis on Fluctuations(Change)	Oct-15	Sep-15	Aug-15
Domestic	0.37%	0.32%	-0.08%
Foreign	0.56%	-0.13%	-0.28%
Total	0.42%	0.21%	-0.13%

Securities Held in Custody (Rs.)	Oct-15	Sep-15	Aug-15	Jul-15	Oct-14
Domestic	2,129,593,822,482	2,121,590,746,786	2,193,021,760,880	2,199,585,903,814	2,074,954,308,069
Foreign	831,225,808,440	835,792,489,231	865,845,278,337	875,072,657,503	872,929,363,210
Total	2,960,819,630,922	2,957,383,236,016	3,058,867,039,216	3,074,658,561,316	2,947,883,671,279

Comparative Analysis on Fluctuations(Change)	Oct-15	Sep-15	Aug-15
Domestic	0.38%	-3.26%	-0.30%
Foreign	-0.55%	-3.47%	-1.05%
Total	0.12%	-3.32%	-0.51%







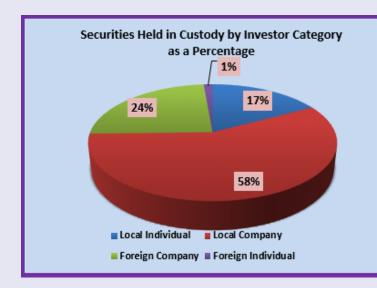
Tel: 2356456 Fax: 2440396 E-mail: cds@cse.lk

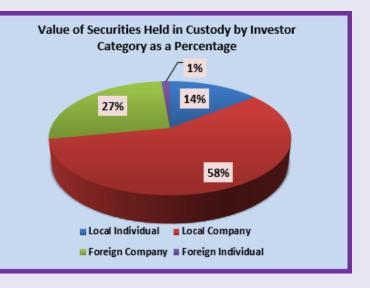
Website: www.cds.lk

## Value & Quantity of the Securities held in the CDS by Investor Category October 2015

Investor Category	Equity Holding	Corporate Debt Holding	Total Holding
Local Individuals	12 664 045 904	121 020 404	13,785,066,298
Local mulviduals	13,664,045,804	121,020,494	13,763,000,298
<b>Local Companies</b>	44,327,378,092	1,811,105,243	46,138,483,335
<b>5</b>	40 204 624 744	47 700 000	40 200 244 602
Foreign Companies	19,291,631,714	17,709,969	19,309,341,683
Foreign Individuals	1,106,253,767	2,028,239	1,108,282,006
Total Holding	78,389,309,377	1,951,863,945	80,341,173,322

Investor Category	<b>Equity Value</b>	Corporate Debt Value	Total Value
Local Individuals	412,471,105,609	13,259,069,288	425,730,174,897
Local illulviduals	412,471,103,009	13,239,009,288	423,730,174,837
<b>Local Companies</b>	1,510,819,079,507	193,044,568,079	1,703,863,647,586
	700 000 000 466	4 050 000 000	700 040 440 206
Foreign Companies	788,998,329,466	1,850,089,830	790,848,419,296
Foreign Individuals	40,144,995,904	232,393,239	40,377,389,143
Total Value	2,752,433,510,486	208,386,120,436	2,960,819,630,922







Tel: 2356456 Fax: 2440396 E-mail: cds@cse.lk

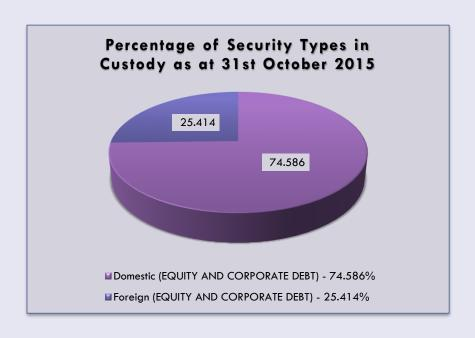
Website: www.cds.lk

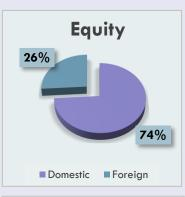
## Holdings in CDS as at 31st October 2015

HOLDINGS	Equity	Corporate Debt	Total
Domestic	57,991,423,896	1,932,125,737	59,923,549,633
Domestic	37,331,423,630	1,332,123,737	33,323,343,033
Foreign	20,397,885,481	19,738,208	20,417,623,689

MARKET VALUE	Equity	Corporate Debt	Total
Domestic	1,923,290,185,115	206,303,637,367	2,129,593,822,482
Foreign	829,143,325,371	2,082,483,069	831,225,808,440

	Quantity	Market Value(LKR)	
Equity	78,389,309,377	2,752,433,510,486	
Debentures	1,951,863,945	208,386,120,436	







#### **De-Mat Percentages of Securities**

DE-MAT PERCENTAGE FOR EQUITY 94%

DE-MAT PERCENTAGE FOR CORPORATE DEBT 95%



Central Depository Systems (Pvt) Limited

Tel: 2356456 Fax: 2440396 E-mail: cds@cse.lk

Website: www.cds.lk

## **Corporate Actions and New Listings**

Number of Corporate Actions and New Listings – October 2015					
	Pan Asia Banking Corporation PLC (4)	PABC.D0353			
		PABC.D0354			
		PABC.D0355			
		PABC.D0356			
	MTD Walkers PLC (2)	KAPI.D0357			
Debenture IPOs	Wild Walkers Le (2)	KAPI.D0358			
		BOC.D0348			
		BOC.D0349			
	Bank of Ceylon (5)	BOC.D0350			
		BOC.D0351			
		BOC.D0352			