INFOLINE

Central Depository Systems (Pvt) Ltd.

Sri Lanka

September 2015



Operational Highlights of
Central Depository Systems (Pvt) Ltd.
of Sri Lanka (CDS)

(A fully owned subsidiary of Colombo Stock Exchange)

Tel: 2356456 Fax: 2440396 E-mail: cds@cse.lk Website: www.cds.lk



Website: www.cds.lk

Operational Highlights

Major Operations	Sep-15	Aug-15	Jul-15	Jun-15	May-15	Apr-15	Sep-14
New Accounts (No.)	3,073	2,358	4,712	3,685	1,760	1,377	2,818
Deposits (No.)	9,754	4,941	22,291	6,749	3,907	22,433	6,508
Withdrawals (No.)	7	0	0	0	0	1	2
Transfers (No.)	3,329	2,652	1,952	2,268	2,080	2,185	2,735
Trades (No.) - Equity	120,118	188,097	136,032	124,085	158,055	108,322	264,350
Trades (No.)-Closed End Funds	24	95	54	36	51	26	124
Market Days (No.)	21	21	21	21	19	19	21
Listed Companies (No.)	296	296	297	297	297	297	293
Participants (No.)	51	51	51	51	51	50	47

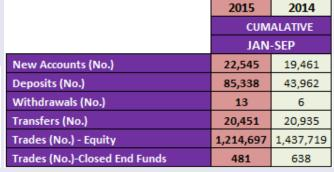
Deposits in September 2015 include 9,151 direct deposits made due to Subdivisions, Right Issues, Initial public Offers and

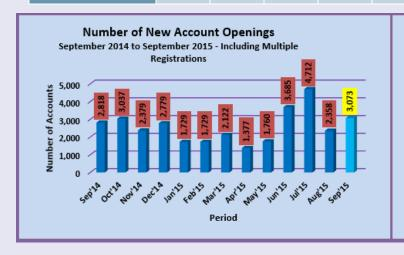
Capitalization of Reserves.

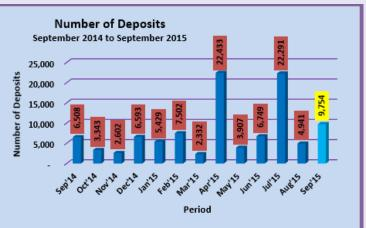
Central Depository Systems (Pvt) Limited

Comparative analysis on monthly basis

	Sep	Aug	Jul	Jun	May
	15	15	15	15	15
New Accounts (No.)	30.32	-49.96	27.87	109.38	27.81
Deposits (No.)	97.41	-77.83	230.29	72.74	-82.58
Trades (No.) - Equity	-36.14	38.27	9.63	-21.49	45.91







e-Services Enrollment	As at 30th September 2015	Sep-15	As at 31st August 2015
SMS	7,504	736	6,768
e-Statements	7,782	868	6,914



Website: www.cds.lk

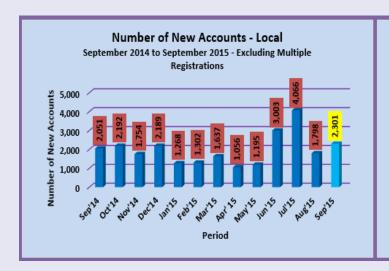
Number of CDS Accounts by Investor Category

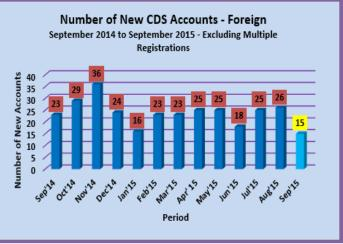
De-Mat Accounts in CDS

	Sep-15	Aug-15	Jul-15	Jun-15	May-15	Apr-15	Sep-14
Local Individuals (No.)	578,123	575,859	574,106	570,103	567,137	565,966	554,898
Foreign Individuals (No.)	4,468	4,460	4,453	4,446	4,438	4,424	4,365
Local Companies (No.)	8,950	8,913	8,868	8,805	8,768	8,744	8,414
Foreign Companies (No.)	4,829	4,822	4,803	4,785	4,775	4,764	4,647
Total (Excluding Multiple Registrations)	596,370	594,054	592,230	588,139	585,118	583,898	572,324
Total De-Mat Accounts Including Multiple Registrations	781,889	778,816	776,458	771,746	768,062	766,301	749,507

De-Mat Account Categories as a Percentage against Total Registrations Excluding Multiple Registrations (%)

•	•	•	•		•	•	• •
	Sep-15	Aug-15	Jul-15	Jun-15	May-15	Apr-15	Sep-14
Local Individuals (No.)	96.94	96.94	96.94	96.93	96.93	96.93	96.96
Foreign Individuals (No.)	0.75	0.75	0.75	0.76	0.76	0.76	0.76
Local Companies (No.)	1.50	1.50	1.50	1.50	1.50	1.50	1.47
Foreign Companies (No.)	0.81	0.81	0.81	0.81	0.82	0.82	0.81
Total (Excluding Multiple Registrations)	100.00	100.00	100.00	100.00	100.00	100.00	100.00







Website: www.cds.lk

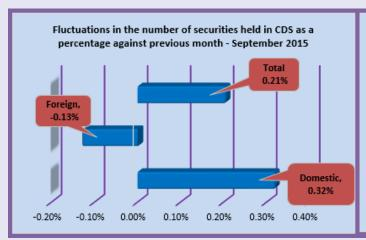
Value & Quantity of the Securities held in the CDS

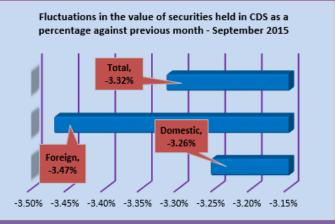
Securities Held in Custody (Nos.)	Sep-15	Aug-15	Jul-15	Jun-15	Sep-14
Domestic	59,700,781,044	59,510,518,225	59,556,920,936	58,956,950,735	56,835,054,021
Foreign	20,304,420,151	20,330,966,752	20,388,315,365	20,250,828,539	19,034,576,466
Total	80,005,201,195	79,841,484,977	79,945,236,301	79,207,779,274	75,869,630,487

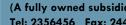
Comparative Analysis on Fluctuations(Change)	Sep-15	Aug-15	Jul-15
Domestic	0.32%	-0.08%	1.02%
Foreign	-0.13%	-0.28%	0.68%
Total	0.21%	-0.13%	0.93%

Securities Held in Custody (Rs.)	Sep-15	Aug-15	Jul-15	Jun-15	Sep-14
Domestic	2,121,590,746,786	2,193,021,760,880	2,199,585,903,814	2,099,905,341,503	2,044,646,966,565
Foreign	835,792,489,231	865,845,278,337	875,072,657,503	839,521,991,256	837,064,689,137
Total	2,957,383,236,016	3,058,867,039,216	3,074,658,561,316	2,939,427,332,758	2,881,711,655,702

Comparative Analysis on Fluctuations(Change)	Sep-15	Aug-15	Jul-15
Domestic	-3.26%	-0.30%	4.75%
Foreign	-3.47%	-1.05%	4.23%
Total	-3.32%	-0.51%	4.60%







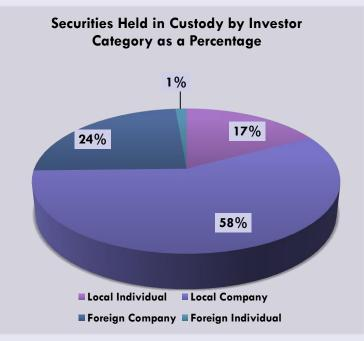
Website: www.cds.lk



Investor Category	Equity Holding	Corporate Debt Holding	Total Holding	
Local Individual	13,606,944,056	119,389,336	13,726,333,392	
Local Company	44,247,817,051	1,726,630,601	45,974,447,652	
Foreign Company	19,176,168,339	29,209,969	19,205,378,308	
Foreign Individual	1,097,051,604	1,990,239	1,099,041,843	
Total Holding	78,127,981,050	1,877,220,145	80,005,201,195	

Investor Category	Equity Value	Corporate Debt Value	Total Value	
Local Individual	409,669,925,104.30	13,171,342,496.93	422,841,267,601	
Local illulvidual	403,003,323,104.30	13,171,342,430.33	422,841,207,001	
Local Company	1,513,986,678,026.10	184,761,572,258.73	1,698,748,250,285	
Foreign Company	792,556,611,370.00	3,022,643,414.55	795,579,254,785	
Foreign Individual	39,985,331,704.80	229,131,641.15	40,214,463,346	
Total Value	2,756,198,546,205	201,184,689,811	2,957,383,236,017	







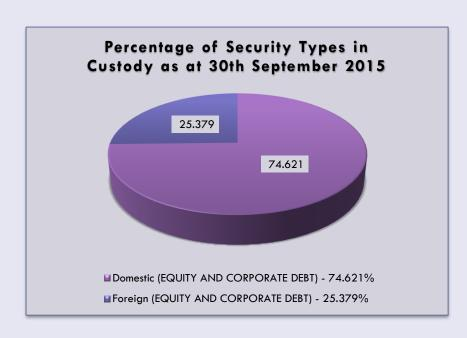
Tel: 2356456 Fax: 2440396 E-mail: cds@cse.lk
Website: www.cds.lk

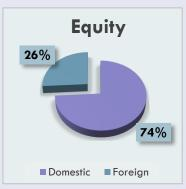
Holdings in CDS as at 30th September 2015

HOLDINGS	Equity	Corporate Debt	Total
Domestic	57,854,761,107	1,846,019,937	59,700,781,044
Foreign	20,273,219,943	31,200,208	20,304,420,151

MARKET VALUE	Equity	Corporate Debt	Total
Domestic	1,923,656,603,130	197,934,143,655.66	2,121,590,746,785.66
Foreign	832,541,943,075	3,250,546,155.7	835,792,489,230.7

	Quantity	Market Value(LKR)
Equity	78,127,981,050	2,756,198,546,205
Debentures	1,877,220,145	201,184,689,811







De-Mat Percentages of Securities

DE-MAT PERCENTAGE FOR EQUITY 94%

DE-MAT PERCENTAGE FOR CORPORATE DEBT 95%



Website: www.cds.lk

Corporate Actions and New Listings

Number of Corporate Actions and New Listings – September 2015				
	Hatton National Bank PLC (05)	HNB.N0000		
		HNB.X0000		
Employee Share Option Schemes	Printcare PLC (1)	CARE.N0000		
	Hayleys PLC (1)	HAYL.N0000		
	Ceylinco Insurance PLC (1)	CINS.N0000		
Warrant Conversions	Ceylon Leather Products PLC (1)	CLPL.W0014		
Rights Conversions	Madulsima Plantations PLC (1)	MADU.N0000		
Re-Purchase of Shares	Union Assurance PLC (1)	UAL.N0000		